RESEARCH



Uncovering the mechanisms of Yi Qi Tong Qiao Pill in the treatment of allergic rhinitis based on Network target analysis

Check for updates

Boyang Wang¹, Dingfan Zhang¹, Tingyu Zhang¹, Chayanis Sutcharitchan¹, Jianlin Hua², Dongfang Hua^{2*}, Bo Zhang^{3*} and Shao Li^{1*}

Abstract

Objective The purpose of this study is to reveal the mechanism of action of Yi Qi Tong Qiao Pill (YQTQP) in the treatment of allergic rhinitis (AR), as well as establish a paradigm for the researches on traditional Chinese medicine (TCM) from systematic perspective.

Methods Based on the data collected from TCM-related and disease-related databases, target profiles of compounds in YQTQP were calculated through network-based algorithms and holistic targets of TQTQP was constructed. Network target analysis was performed to explore the potential mechanisms of YQTQP in the treatment of AR and the mechanisms were classified into different modules according to their biological functions. Besides, animal and clinical experiments were conducted to validate our findings inferred from Network target analysis.

Results Network target analysis showed that YQTQP targeted 12 main pathways or biological processes related to AR, represented by those related to IL-4, IFN- γ , TNF- α and IL-13. These results could be classified into 3 biological modules, including regulation of immune and inflammation, epithelial barrier disorder and cell adhesion. Finally, a series of experiments composed of animal and clinical experiments, proved our findings and confirmed that YQTQP could improve related symptoms of AR, like permeability of nasal mucosa epithelium.

Conclusion A combination of Network target analysis and the experimental validation indicated that YQTQP was effective in the treatment of AR and might provide a new insight on revealing the mechanism of TCM against diseases.

Trial registration Name of the registry: Chinese Clinical Trial Registry: Trial registration number: ChiCTR-TRC-13,003,137: Date of registration: Registered 29 March 2013 - Retrospectively registered: URL of trial registry record: https://www.chictr.org.cn/showproj.html?proj=6422.

Keywords Allergic rhinitis, Yi Qi Tong Qiao Pill, traditional Chinese medicine, Network targets, clinical trials

*Correspondence: Dongfang Hua 13903592082@163.com Bo Zhang zhangbo@tjab.org Shao Li shaoli@mail.tsinghua.edu.cn Full list of author information is available at the end of the article



© The Author(s) 2023. **Open Access** This article is licensed under a Creative Commons Attribution 4.0 International License, which permits use, sharing, adaptation, distribution and reproduction in any medium or format, as long as you give appropriate credit to the original author(s) and the source, provide a link to the Creative Commons licence, and indicate if changes were made. The images or other third party material in this article are included in the article's Creative Commons licence, unless indicated otherwise in a credit line to the material. If material is not included in the article's Creative Commons licence and your intended use is not permitted by statutory regulation or exceeds the permitted use, you will need to obtain permission directly from the copyright holder. To view a copy of this licence, visit http://creativecommons.org/licenses/by/4.0/. The Creative Commons Public Domain Dedication waiver (http://creativecommons.org/publicdomain/zero/1.0/) applies to the data made available in this article, unless otherwise stated in a credit line to the data.

Introduction

Allergic rhinitis (AR) is a chronic inflammatory disease of the upper respiratory tract, characterized by symptoms such as sneezing, clear nasal discharge, nasal itching, and nasal congestion [1, 2]. Its pathogenesis involves immediate hypersensitivity mediated by IgE-bound mast cells, as well as a late-phase reaction characterized by the recruitment of eosinophils, basophils, and T cells producing interleukin (IL)-4 and IL-5 [3]. Although not a serious illness, AR has a great impact on patients' quality of life and poses as a major risk factor for poor asthma control [2]. Various form of H1-antihistamines and corticosteroids, including oral, intranasal, ocular, are commonly used to treat AR in clinical practice. However, these pharmacological treatments suffer certain drawbacks such as side effects, which limit the use among some patient groups, and the inability to eradicate the condition, thus require long-term use to control the symptoms [1]. Consequently, more effective alternatives still need to be sought.

Yi Qi Tong Qiao Pill (YQTQP) is an empirical TCM formula for treating AR. It is composed of 14 TCM herbs, involving Astragali Radix (Huangqi), Saposhnikoviae Radix (Fangfeng), Ephedrae Herba (Mahuang), Moutan Cortex (Mudanpi), Bupleuri Radix (Chaihu), Angelicae Sinensis Radix (Danggui), Magnoliae Flos (Xinyi), Angelicae Dahuricae Radix (Baizhi), Atractylodis Macrocephalae Rhizoma (Baizhu), Schisandrae Chinensis Fructus (Wuweizi), Mume Fructus (Wumei), Scutellariae Radix (Huangqin) and Glycyrrhizae Radix Et Rhizoma (Gancao). On the basis of TCM theories, the symptoms of AR such as nasal congestion are caused by lung-spleen qi deficiency, weakened defensive qi, and external wind invasion. YQTQP can reinforce qi, consolidate the superficial resistance, and disperse the wind, therefore, it is commonly used to treat conditions equivalent to AR in TCM practice. Previous studies have shown that YQTQP can effectively improve the clinical symptoms of AR, but there is still a lack of research on its micro-molecular mechanisms and biomarkers [4-6].

analysis on drug actions) system [12] has been developed as an intelligent and quantitative analysis system for network pharmacology. This system has been successfully applied to the systematic study of complex diseases, like synergistic modules in human diseases [13], inflammation-induced tumorigenesis [14] and hepatocellular carcinoma [15], as well as various complex herbs or formulas, including Sophora Flavescens Aiton (KuShen) [16], WFC [17] and MLD [18]. Since 2015, we conducted a series of studies for the research and development of YQTQP, as well as uncovering the mechanism of action of YQTQP in the treatment of AR through UNIQ system and experiments validation composed of animal and clinical experiments.

Materials and methods

Data collection

Data on chemical composition of each herb in YQTQP was collected from HERB database [19]. The collected raw data was deduplicated to obtain overall chemical components contained in YQTQP, and corresponding information of each component was subsequently obtained from PubChem database. Data on AR was collected from Comparative Toxicogenomics Database (CTD) [20] and MalaCards [21].

Target prediction and validation

We performed a chemical similarity and network-based drug target prediction algorithm, DrugCIPHER, to predict the genome-wide targets of each chemical component in YQTQP. The top100 of the predicted targets was defined as the target profile of the compound. The co-occurrence relationships of each chemical component and its target profile were uncovered through the abstracts of literatures in the PubMed database and the drug-target relationships recorded in the PubChem database were also collated with the co-occurrence results presented as the literature coverage of the predicted targets. The existing literature coverage was applied to evaluate the accuracy of the target prediction for each compound. The accuracy was calculated by:

(The number of the intersection of the predicted targets and reported biomolecules) (The numbers of predicted targets)

Network pharmacology of traditional Chinese medicine approaches molecular relationship between drugs and diseases from holistic perspective [7, 8]. Through the concept of "Network target", it provides a systemic perspective on the mechanism of drug regulation on biological systems [9–11]. Based on this theory, the UNIQ (Using Network target for Intelligent and Quantitative

Network target analysis and multi-level network construction

Based on statistical model previously established by Liang et al. [22], the holistic targets of YQTQP were identified. The model based on the assumption that "the more targets that appear in the main components of YQTQP, the more likely they are to be the key targets". Subsequently, KEGG and GO gene set enrichment analysis was performed to identify key biological pathways and processes of YQTQP in the treatment of AR. The potential biological pathways and processes associated with the pathogenesis of AR were selected from the enriched pathways. The selected pathways were grouped in to key target biological modules. Key molecules associated with the pathways were imported into STRING database to obtain PPI network for each module. The networks of each module were then drawn in Cytoscape, based on their connectivity. Three TCM herbs modules of related networks were constructed according to the compatibility relationship of YQTQP, and the enrichment of herb's potential targets contained in the key modules of YQTQP were calculated. Finally, the herbs were connected based on the modules the related targets they were enriched in.

Animal study

Fifty Kunming mice, half male and half female, weighing between 18 and 22 g, were randomly divided into five groups based on gender and body weight balance: high, medium, and low dose of the test drug (27, 13.5, and 6.75 g of crude drug per kg), saline, and loratadine (2 mg/ kg). Each mouse was sensitized with 0.3 ml of Freund's incomplete adjuvant (10 mg/ml) and 0.5 ml of intraperitoneal (i.p) solution containing 50 μ g/ml of smallpox pollen protein and 0.3 ml of subcutaneous injection of Freund's incomplete adjuvant. After sensitization, the mice were orally administered with the drug solution or saline once a day for 14 days.

A total of 50 rats with a body weight of 150 ± 10 g were randomly divided into five groups: high, medium, and low doses of the test drug (22.5, 11.25, 5.625 g crude drug/kg), chlorpheniramine maleate (2 mg/kg), and physiological saline. The drug solution or physiological saline was administered orally once a day for 7 consecutive days.

60 min after the last administration, i.v 1% Evans blue normal saline solution 0.1 ml/10 g body weight, and immediately drip 20 μ l of 0.1% bovine serum albumin aqueous solution into each nostril. After 20 min, the mice were euthanized, and the nasal cavity was cut along the line of the inner canthus of both eyes, the blood was blotted with filter paper, the skin was peeled off, the turbinates and mucous membranes were cut into pieces, immersed in 3 ml of 70% acetone saline for 24 h, centrifuged at 2500 rpm for 10 min, and the supernatant was taken and measured for absorbance at 600 nm wavelength to detect the allergic effect on the nasal mucosa of mice.

60 min after the last administration, i.v 1% Evans blue normal saline solution 0.1 ml/10 g body weight, and immediately i.p trichosanthin aqueous solution (20ug/

ml) 0.3 ml/rat. After 20 min, the mice were euthanized, the peritoneal cavity was washed with normal saline, the washing solution was centrifuged at 2500 rpm for 10 min, and the supernatant was separated to measure the absorbance at 600 nm to detect the effect on the permeability of the peritoneal vessels of the trichosanthin-challenged mice.

One hour after the last administration, 0.1ml of histamine phosphate (0.5 mg/ml) was intradermally injected into the area of about 4 cm² of hair removal on the back, and 0.1 ml of i.v. 1% Evans blue normal saline solution per 10 g body weight was injected, and the head was decapitated after 20 min. The colored part of the back skin was peeled off, cut it into pieces and soaked in acetone saline (7:3) solution for 24 h, centrifuged at 2500 rpm for 10 min. The supernatant was taken and the absorbance was measured at 600 nm to detect the permeability of rat skin capillaries induced by histamine sexual influence.

Clinical study

A randomized double-blind, high-low dose parallel control trial was carried out to assess the clinical efficacy of YQTQP for AR. Four-hundred eighty subjects were enrolled in the study. The subjects were patients aged 18–60 years old, diagnosed with seasonal AR, with a course of disease \geq 2 years, met the TCM syndrome differentiation criteria of lung-qi deficiency, and voluntarily signed the informed consent form.

The subjects were randomly divided into high-dose and low-dose groups, which included 360 and 120 subjects, respectively. High-dose groups administered YQTQP equivalent to 4 g/10 pills of medicinal materials, whereas low-dose groups administered mock-up YQTQP equivalent to 0.4 g/10 pills of medicinal materials. All subjects administered 20 pills per time, 3 times per day, 0.5 h after meal with warm water for 14 consecutive days.

Before and during the treatment, overall symptoms and quality of life were documented by each subject on a daily basis. Evaluation of primary efficacy indicator, total nasal syndrome score (TNSS), and secondary efficacy indicators, including improvement of overall nasal and ocular symptoms, TCM syndrome score, single symptom disappearance rate, and quality of life, were made by medical personnel before the start of the treatment as baseline, followed by assessment at day 7 and 14 of the treatment. The subjects whose clinical symptoms disappeared after the treatment was followed-up by telephone interviews 7 days after the last dose of the treatment.

Statistic analysis method in experiments

All statistical tests were two-sided, and P value less than 0.05 was considered statistically significant (unless otherwise stated). Descriptive statistics for continuous variables were presented as mean, median, standard deviation, maximum, minimum, and the 25th and 75th percentiles. Categorical or ordinal variables were described using frequency and frequency tables.

Results

Target prediction and validation

A total of 1839 chemical components in YQTQP were obtained from HERB database. The genome-wide target profiles of each component was calculated by DrugCI-PHER[23]. The literature coverage rate of predicted

targets of major chemical components were 76–95% (Fig. 1A). Taking Daidzein as an example, 93% of its target profile were covered by literature and databases, while the remaining 7% were in the same biological network constructed by the reported biomolecules (Fig. 1C). These results indicated that the target profile predicted by DrugCIPHER had strong reliability and was able to comprehensively depict the mechanism and synergistic effects of the ingredients in YQTQP (Fig. 1).

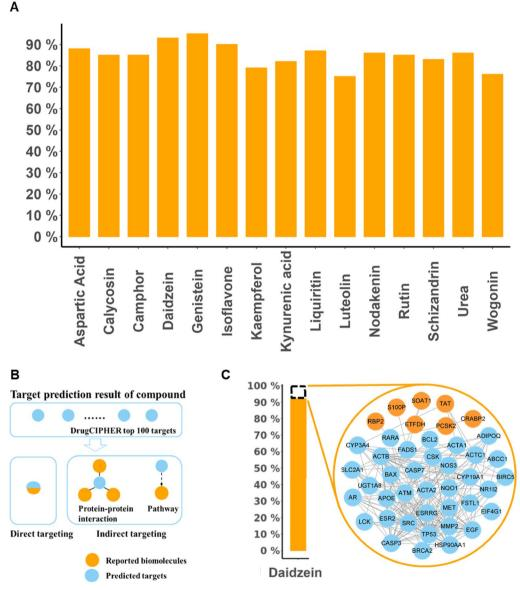


Fig. 1 Targets prediction and literature validation of predicted targets of compounds in YQTQP. (A)Target prediction and validation of compounds in YQTQP, displaying literature coverage rate (76–95%) of the main chemical components. **B** The relationship between the predicted targets and the targets reported in the literature. **C** The reported and unreported predicted targets of Daidzein in thesame biomolecular network

Network target analysis of YQTQP in the treatment of AR

Based on a statistic model proposed in previous study, the holistic targets of YQTQP was obtained to infer potential pathways and biological processes affected by YQTQP. Potential pathways and biological processes targeted by YQTQP were enriched through KEGG and GO enrichment. By integrating the results of enrichment analysis and prior knowledge of AR mined from related

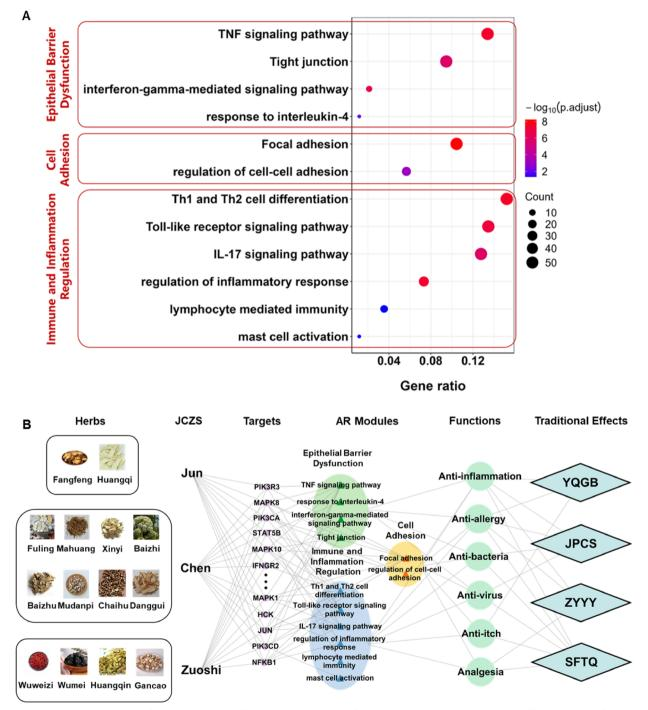


Fig. 2 Network target analysis of YQTQP in modules of AR. **A** Enrichment result of pathways and biological processes in different modules of YQTQP in the treatment of AR. **B** Multi-layer network representing the Network target of YQTQP in the treatment of AR. *YQGB* Yiqi Gubiao, *JPCS* Jianpi Chushi, *ZYYY* Ziyin Yangyang, *SFTQ* Sanfeng Tongqiao

databases and literature, 12 potential targeted pathways and biological processes of YQTQP in the treatment of AR were identified and grouped in to three biological modules, including epithelial barrier dysfunction, cell adhesion, as well as regulation of immune and inflammation (Fig. 2).

Among them, immune and inflammation were reported to be key links in AR [24], in which T helper (Th) 2 cells might be one of the vital immune cells and its infiltration might be main cause of late-phase allergic response [25, 26]. Apart from T cells, mast cells and their degranulation led by early-phase response was reported in previous studies[27]. Besides, biomolecules like IL-4, IFN- γ and TNF- α induced epithelial barrier disorder [28, 29] was important since intact skin and mucosal barriers are crucial for the maintenance of tissue homeostasis [30-32]. In other allergic diseases, epithelial barrier was also played vital role [33, 34]. And adhesion in cells promotes the differentiation as well as regulating nasal epithelial cells in AR [35-37]. In general, the results indicated that YQTQP potentially exerts therapeutic effects on AR through the pathways and biological processes involved in the activation, differentiation, and receptor signaling of immune cells, primarily Th1 and Th2 cells and mast cells, as well as the TNF signaling pathwaymediated inflammatory response in inflammation and immune-related events, which resulted in improved nasal immune environment and reduction of inflammation.

According to the constructed multi-layer modular network, Network target of YQTQP in the treatment of AR was determined. During YQTQP's intervention of AR, through potential targets like PIK3s, MAPKs, IFNG and NFKB, YQTQP regulated AR from three aspects, including epithelial barrier dysfunction, cell adhesion, as well as immune and inflammation regulation. Thus, YQTQP played multiple roles in anti-inflammation, anti-allergy, anti-bacteria, anti-virus and analgesia. Besides, based on the combination of TCM theories, symptom genes collected from Gendoo [38] and information inferred from SoFDA [39] and Symmap [31], relations between traditional therapeutic effects, modern effects and predicted modules were constructed. In this regard, we utilized the TCM theories to build the relationships among predicted modules, modern effects and traditional effects. Yiqi Gubiao (YQGB), which was referred to the effect of tonifying Qi and consolidating the exterior potentially corresponded to promoting the recovery of the body's epithelial barrier and preventing mucosal barrier damage, which is related to prevent bacteria and virus from invading the body. Besides, Jianpi Chushi (JPCS), meaning the effect of tonifying the spleen, and dispelling dampness, as well as Ziyin Yangyang (ZYYY), which meant nourishing Yin and Yang, potentially corresponded to regulating Page 6 of 14

the immune and inflammation of the body, improving the nasal immune environment, and reducing inflammation levels. And Sanfeng Tongqiao (SFTQ), the effect of dispersing wind and opening the orifices, potentially indicates that YQTQP may have a therapeutic effect on AR by improving cell adhesion, opening the orifices and feeling pain are always mentioned together in TCM theories. Additionally, the links between modules and functions are also validated in two ways. On one hand, we searched both the module names (or including pathway names) and functions in PubMed, and if the keys words of them appear in one abstract simultaneously, we regarded these two are related. On the other hand, enrichment analysis was performed on the symptom genes collected from Gendoo, SoFDA and Symmap, providing evidences for revealing the correlations between modules and functions in another way.

Synergistic pattern of herbs in YQTQP in the treatment of AR

In addition to the analysis of the whole YQTQP, Network target analysis was also performed on each 14 TCM herbs in YQTQP based on the holistic target model. As shown in Fig. 3A, D, these herbs had potentially synergic effects on many pathways or biological processes, like TNF signaling pathway, tight junction, focal adhesion, Th cell differentiation, Toll-like receptor signaling pathway, IL-17 signaling pathway and regulation of inflammatory response. This indicated synergistic effects of multiple herbs in forming the effects of the whole formula which is consistent with Jun-Chen-Zuo-Shi (JCZS) principle of TCM. Besides, according to Network target analysis, Huangqi showed a dominant effect on all the three modules, while the other Jun herb, Fangfeng mainly play potential role in epithelial barrier dysfunction module and regulation of immune and inflammation module.

According to JCZS principle, herbal ingredients in a TCM formula are classified into 4 groups, in which Jun herbs are the main-acting herbs, whereas Chen, Zuo and Shi herbs are herbs whose actions are to support those of Jun herbs in various ways such as enhancing therapeutic effects, reducing adverse effects, and delivering the effects to the target site. In YQTQP, it was found that representative compounds in Jun herbs, such as astragaloside IV and acteoside exerted potential effects on molecules such as CASP1, IGHG2, KDM5D, PI3K, and MAPKs, thereby exhibiting intervention on immune inflammation regulation and epithelial barrier disruption modules. Representative compounds in Chen herbs, such as magnoloside, schisandrol A, and ferulic acid, acted on targets such as LTA, IGF1R, CTNNB1, and PTGS2, thus affecting in key modules like epithelial barrier disruption and cell adhesion, whereas compounds in Zuo

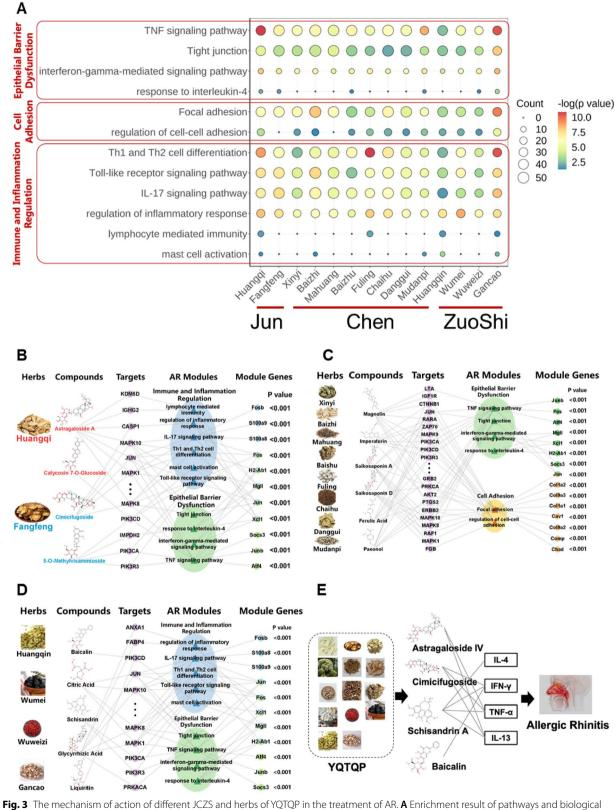


Fig. 3 The mechanism of action of different JCZS and herbs of YQTQP in the treatment of AR. A Enrichment result of pathways and biological processes in different modules for different herbs in YQTQP in the treatment of AR. B–D Multi-layer network representing the Network target of JCZS of YQTQP in the treatment of AR, respectively. E Potential efficacy biomarkers and pharmacodynamic materials of YQTQP in the treatment of AR.

and Shi (Zuoshi) herbs, such as baicalin, mainly acted on molecules such as ANXA1, FABP4, and MAPKs, in the immune inflammation regulation and epithelial barrier disruption modules. A network connecting JCZS herbs, their key biological processes, and the targets through which they effect those processes, as well as corresponding traditional effects were illustrated in Fig. 2B. In general, Jun, Chen and Zuoshi have potentially synergic effects in epithelial barrier disorder module. And Jun and Zuoshi were like to synergistically affect immune inflammation regulation module, while Chen has a specific effect on cell adhesion module.

Inference of potential biomarkers of YQTQP in the treatment of AR

Following the network target analysis, the predicted targets and mechanism were verified through related literature and public dataset. Various studies have shown that IL-4 [40–42], IFN- γ [43, 44], and TNF- α [45, 46] enhanced the mucosal permeability in both AR and other diseases, and pathways or biological processes related to these three modules have also been validated in the AR dataset GSE207084. Additionally, in GSE207084, potential targets of YQTQP were found to have higher expression levels in AR epithelial cell samples. Key molecules in the three key modules of YQTQP, immune inflammation regulation, epithelial barrier disruption, and cell adhesion, were also found to have significant differential expression in the AR public dataset GSE207084 (Fig. 4, p < 0.001). In a mouse model of house dust mite-induced allergic airway inflammation, antagonizing IL-4 can prevent mucosal barrier disruption and downregulation of tight junctions, thereby regulating biological processes related to epithelial barrier dysfunction [47]. Moreover, many components of the Jun herb, Huangqi, such as polysaccharides and astragalosides, have been found to have a regulatory effect on macrophages and lymphocytes [48].

The results of network target analysis showed that the key components in YQTQP and its corresponding TCM herbs were significantly enriched in the TNF, interleukin-related signaling pathways, and biological processes mediated by IFN- γ and IL-4. Disease databases, CTD and MalaCards, also indicated that IL-4, IFN- γ , TNF- α , and IL-13 were significantly associated with AR, which might be identified as potential pharmacodynamic biomarkers for YQTQP in the intervention of AR. Studies have shown that IL-4, IFN- γ , and TNF- α were associated with improved mucosal permeability in experimental mice. IL-4 and IL-13 were also common therapeutic targets in intervention of AR in clinical settings [29, 32, 49]. Based on the predicted pharmacodynamic effects

of compounds in YQTQP as well as the enrichment results of the targets in the TNF signaling and Th2 cell differentiation pathways, together with biological processes mediated by IL-4 and IFN- γ , potential quality control materials for YQTQP in the intervention of AR was inferred with the guidance of Chinese Pharmacopoeia, including schisandrin B in Wuweizi, baicalin in Huangqin, Prim-O-glucosylcimifugin in Fangfeng, and astragaloside IV, were identified. The regulatory networks of the potential quality control materials and pharmacodynamic biomarkers are shown in Fig. 4D.

Animal study

As mentioned above, key biomolecules like IL-4, IFN- γ , and TNF- α identified and verified to be key targets of YQTQP were highly associated with mucosal permeability in the pathogenesis of AR. Therefore, the animal study was conducted to further examine the effect of YQTQP in the treatment of AR. According to the relationships among modules of network targets, pharmacological effects and pathologic factors constructed in the multi-layer network, the anti-allergic and anti-inflammatory effects of YQTQP were measured in four aspects, includ-ing nasal mucosa allergy, abdominal vascular permeability, skin capillary permeability and granuloma (Fig. 4A).

The analysis of tissue permeability in experimental mice revealed that YQTQP had significant intervention effects on inflammation, cell permeability, and allergic reactions. Specifically, at the inflammatory level, YQTQP lessened histamine-induced skin capillary permeability, and the effect increased with increasing dosage (Fig. 4D). In terms of allergic reactions, the absorbance in the YQTQP group was significantly reduced, indicating a decrease in Evans blue extravasation, and the effect of YQTQP on allergic reactions was superior to that of the chlorpheniramine maleate group (Fig. 4B). In terms of cell permeability, the high-dose group of YQTQP significantly reduced the permeability of peritoneal capillaries (Fig. 4C, E). Compared with the saline group, high doses of this drug have a significant effect on reducing the weight of granulomas. This indicates that this drug can inhibit the proliferation of connective tissue during chronic inflammation (Fig. 4F).

Clinical study

From the perspective of TCM, the relationships between modules of network targets and four traditional efficacies were constructed based on the combination of TCM experience as well as enrichment analysis on the basis of Gendoo and Symmap. Besides, different clinical symptoms were measured for each traditional efficacy, like lack of strength, aversion to wind, tearing, abdominal

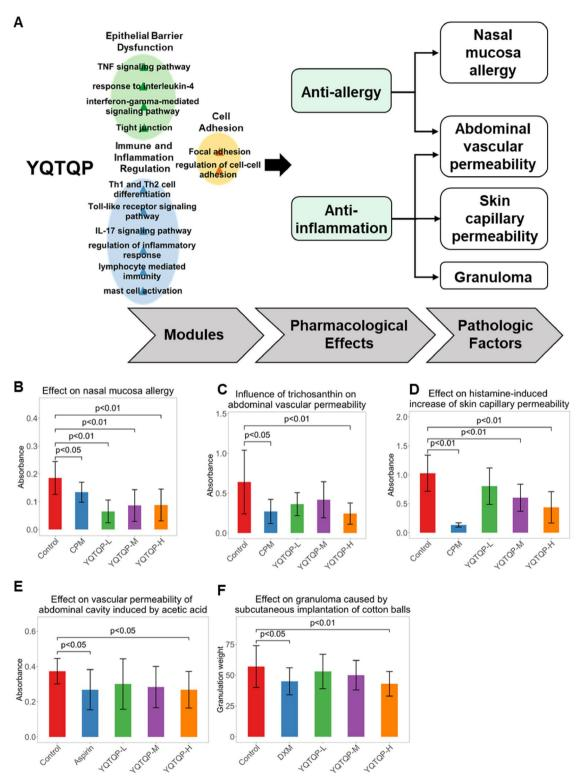


Fig. 4 Verification of animal experimental results of YQTQP. A Hierarchical plot representing the relationships among modules of network targets of YQTQP, pharmacological effects and pathologic factors. B–F Interventional effects on different pathological indicators of YQTQP in the treatment of AR, including effect on nasal mucosa allergy, abdominal vascular permeability, skin capillary permeability, granuloma, itch

distention, runny nose, etc. In order to validate these findings, clinical trials were carried out to validate the network targets from the macroscopic perspective.

A total of 480 participants were enrolled in this study (experimental group: 360, control group: 120), of which 458 completed the study (experimental group: 348, control group: 110), with 22 dropouts (experimental group: 12, control group: 10). The main reasons for dropout were loss of follow-up and poor efficacy. Except for one participant in the control group (subject 246) who violated the trial protocol by not using the experimental drug, all other cases were included in the full analysis set (FAS) and safety analysis set (SAS). The dropout rates for the experimental and control groups were 3.33% and 8.33%, respectively, and the difference between the groups was statistically significant but did not affect the evaluation of safety and efficacy between the two groups.

In the FAS population, the total score of comprehensive nasal symptoms in the experimental group decreased by 3.99 ± 2.20 after 1 week of treatment and 5.79 ± 2.23 after 2 weeks of treatment, from the baseline score of 8.44 ± 1.28 . The corresponding values in the control group were 1.02 ± 1.83 after one week of treatment and 0.84±1.82 after two weeks of treatment, from the baseline score of 8.24 ± 1.28 . There was a statistically significant difference between the two groups (P < 0.0001). In the FAS population, the total score of TCM syndrome differentiation in the experimental group decreased by 5.06 ± 2.58 after 1 week of treatment and 7.43 ± 2.75 after 2 weeks of treatment, from the baseline score of 10.87 ± 1.48 . The corresponding values in the control group were 1.45 ± 2.05 after 1 week of treatment and 1.55 ± 2.22 after 2 weeks of treatment, from the baseline score of 10.82 ± 1.56 . There was a statistically significant difference between the two groups (P < 0.0001). These results indicated that the effect of YQTQP in reducing the total score of comprehensive nasal symptoms and TCM syndrome differentiation was significantly better than that of the control group (Fig. 5B, C). YQTQP can effectively alleviate seasonal AR and improve the related TCM syndrome of AR.

In detail, total nasal syndromes score, disappearance rates of four single indices were measured before and after the intervention of YQTQP, including rhinocnesmus (itchy nose), rhinorrhea (runny rose), sneeze and nasal obstruction (stuffy nose). All these four indices were significantly decreased after the intervention of YQTQP (P < 0.0001, Fig. 6A–D), the same as local symptom scores for nasal examination (P < 0.0001, Fig. 6L). For eye accompanying symptoms, three indices inlcuing weep (tearing), itchy eyes, and conjunctival congestion were also significantly decreased (P < 0.0001, Fig. 6E–G). Besides, different syndromes in secondary syndrome of TCM before and after YQTQP intervention were also found to have higher disppearance rates after the intervention of YQTQP (P < 0.0001, Fig. 6H–K).

Discussion

Regarding the unclear mechanism of action of YQTQP in the treatment of AR, this study established a network target model for YQTQP in the treatment of AR. The analysis revealed three key biological processes and pathways, namely, immune inflammation regulation, epithelial barrier dysfunction, and cell adhesion. Previous studies have shown that the nasal immune environment of AR is associated to biological processes such as immune cell activation, differentiation, receptor signal transduction mainly of Th1 and Th2 cells, mast cells, and inflammation mediated by the TNF signaling pathway. These key modules and molecules are common key target pathways and molecules for the treatment of AR [50], and also play an important role in other respiratory diseases [51]. Based on the network target model, the synergistic effects of different TCM herbs and Jun-Chen-Zuo-Shi roles of herbs in YQTQP on AR in the network target model was further revealed. Analysis showed that IL-4, IFN-y, TNF- α , and IL-13 were pharmacodynamic markers for the intervention of YQTQP treating AR. Schisandrin A in Schisandrae Chinensis Fructus, baicalin in Scutellariae Radix, cimicifugoside in Angelicae Sinensis Radix, and astragaloside IV in Astragali Radix could serve as quality control markers for YQTQP.

The results of the animal study supported those of the prediction, which indicated that YQTQP had significant anti-allergic and anti-inflammatory effects, as well as certain counteractive effects against its complications such as allergic bronchospasm. Additionally, it showed auxiliary effects of analgesia and itching relief. Meanwhile, clinical study results have verified its efficacy in alleviating seasonal AR and improving the related TCM syndrome of AR.

In summary, Network target analysis suggested that YQTQP exerted pharmacological effects on AR through regulation of immune and inflammation process mediated by immune cells such as Th2 cells, mast cells, and other related pathways such as TNF signaling, IL-4, IFN- γ , as well as those related to epithelial barrier dysfunction and cell adhesion. Besides, this work might provide a new insight on revealing the mechanism of TCM based on the combination of multi-omics data, Network target analysis and experiments validation.

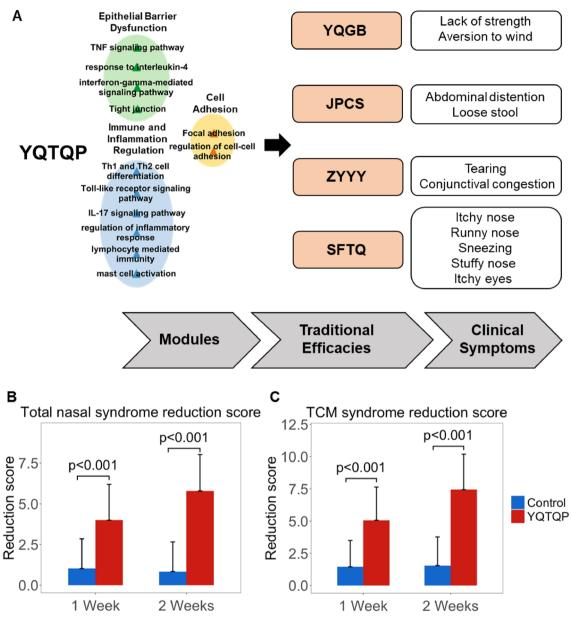
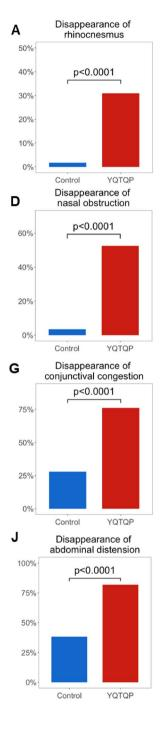
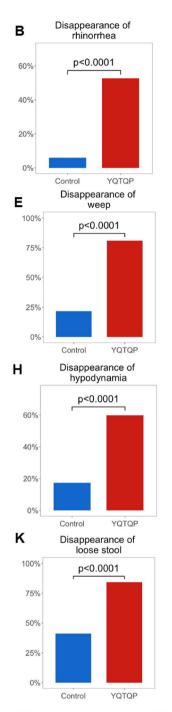


Fig. 5 Verification of clinical efficacy test results of YQTQP. A Hierarchical plot representing the relationships among modules of network targets of YQTQP, traditional efficacy and clinical symptoms. B Bar plot of total nasal syndrome reduction score before and after 1 week or 2 weeks of YQTQP intervention. C Bar plot of TCM syndrome reduction score before and after 1 week or 2 weeks of YQTQP intervention.





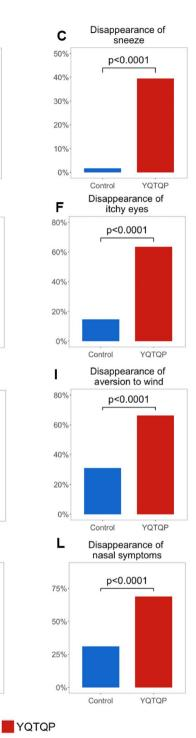


Fig. 6 A–D Bar plots of disappearance rate of different syndromes in total nasal syndromes score before and after YQTQP intervention. E–G Bar plots of disappearance rate of different syndromes in eyes before and after YQTQP intervention. H–K Bar plots of disappearance rate of different syndromes in secondary syndrome of TCM before and after YQTQP intervention. (L) Bar plots of disappearance rate of different syndromes in local symptom scores for nasal examination

Control

Acknowledgements

This work was supported by the National Natural Science Foundation of China, China [62061160369 and 81225025].

Author contributions

SL and BZ supervised the study SL, BZ and DFH designed the study BYW, DFZ and TYZ performed the network target analysis. BYW performed the public omics datasets analysis. DFH and JLH performed the animal experiments and clinical experiments. All authors discussed the results and wrote the manuscript.

Declarations

Competing interests

A pending patent application recently submitted by the authors is related to certain aspects of the work described in this manuscript. And the TCM formula described in this manuscript by the authors has been developed as the first type (1.1) of new drug.

Author details

¹ Institute for TCM-X, MOE Key Laboratory of Bioinformatics, Bioinformatics Division, BNRist, Department of Automation, Tsinghua University, FIT 1-115, Beijing 100084, China. ²Tianjin Oriental HuaKang Pharmaceutical Technology Development Co., Ltd, Tianjin 300457, China. ³TCM Network Pharmacology Department, Tianjin Key Laboratory of Early Druggability Evaluation of Innovative Drugs, Tianjin International Joint Academy of Biomedicine, Tianjin 300457, China.

Received: 5 May 2023 Accepted: 7 June 2023 Published online: 24 July 2023

References

- 1. Bousquet J, et al. Allergic rhinitis. Nat Reviews Disease Primers. 2020;6(1):95.
- 2. Greiner AN, et al. Allergic rhinitis. The Lancet. 2011;378(9809):2112-22.
- 3. Pawankar R, et al. Overview on the pathomechanisms of allergic rhinitis. Asia Pac Allergy. 2011;1(3):157–67.
- Sun X. Effect of Qidan Bimin decoction on perennial allergic rhinitis. Chin J Mod Drug Application. 2021;15(23):201–3.
- 5. Dongfang Hua et al. Clinical Study on national class 6 of traditional Chinese medicine Qidan Bimin Pills.
- Haijun Gao et al. Clinical trial study on Qidan Bimin, a national Class 6 2 new drug.
- Li S. Network pharmacology evaluation Method Guidance Draft. World J Traditional Chin Med. 2021;7(1):146–54.
- Wang X, et al. TCM network pharmacology: a new trend towards combining computational, experimental and clinical approaches. Chin J Nat Med. 2021;19(1):1–11.
- Li S. Network target:a starting point for traditional chinese medicine network pharmacology. China J Chin Materia Med. 2011;36(15):2017–20.
- Li S, Zhang B. Traditional chinese medicine network pharmacology: theory, methodology and application. Chin J Nat Med. 2013;11(2):110–20.
- 11. Li S. Mapping ancient remedies: applying a network approach to traditional chinese medicine. Science. 2015;350(6262):S72–4.
- Li S. Intelligent and quantitative analysis methods and systems for drug network pharmacology based on network targets China. Chin Herbal Med. 2020;13:177.
- Guo Y, et al. Network-Based combinatorial CRISPR-Cas9 screens identify synergistic modules in human cells. ACS Synth Biol. 2019;8(3):482–90.
- 14. Guo Y, et al. Multiscale modeling of Inflammation-Induced Tumorigenesis reveals competing oncogenic and oncoprotective roles for inflammation. Cancer Res. 2017;77(22):6429–41.
- Lin XM, et al. Choline kinase alpha mediates interactions between the epidermal growth factor receptor and mechanistic target of rapamycin complex 2 in hepatocellular carcinoma cells to promote drug resistance and xenograft tumor progression. Gastroenterology. 2017;152(5):1187–202.

- Ma HY, et al. In vivo and in vitro anti-inflammatory effects of Sophora flavescens residues. J Ethnopharmacol. 2018;224:497–503.
- 17. Wang B, et al. Exploring the effect of Weifuchun capsule on the toll-like receptor pathway mediated HES6 and immune regulation against chronic atrophic gastritis. J Ethnopharmacol. 2023;303:115930.
- Zhou W, et al. Network pharmacology to unveil the mechanism of Moluodan in the treatment of chronic atrophic gastritis. Phytomedicine. 2022;95:153837.
- Fang S, et al. HERB: a high-throughput experiment-and referenceguided database of traditional chinese medicine. Nucleic Acids Res. 2021;49(D1):D1197–206.
- 20. Davis AP, et al. Comparative toxicogenomics database (CTD): update 2021. Nucleic Acids Res. 2021;49(D1):D1138–43.
- Rappaport N, et al. MalaCards: an integrated compendium for diseases and their annotation. Database. 2013. https://doi.org/10.1093/database/ bat018.
- 22. Liang X, Li H, Li S. A novel network pharmacology approach to analyse traditional herbal formulae: the Liu-Wei-Di-Huang pill as a case study. Mol Biosyst. 2014;10(5):1014–22.
- 23. Zhao S, Li S. Network-based relating pharmacological and genomic spaces for drug target identification. PLoS ONE. 2010;5(7):e11764.
- 24. Zhang Y, Lan F, Zhang L. Advances and highlights in allergic rhinitis. Allergy. 2021;76(11):3383–9.
- Zhang Y, Lan F, Zhang L. Update on pathomechanisms and treatments in allergic rhinitis. Allergy. 2022;77(11):3309–19.
- Eifan AO, Durham SR. Pathogenesis of rhinitis. Clin Experimental Allergy. 2016;46(9):1139–51.
- Mandhane SN, Shah JH, Thennati R. Allergic rhinitis: an update on disease, present treatments and future prospects. Int Immunopharmacol. 2011;11(11):1646–62.
- Breiteneder H, et al. Biomarkers for diagnosis and prediction of therapy responses in allergic diseases and asthma. Allergy. 2020;75(12):3039–68.
- 29. Ogulur I, et al. Advances and highlights in biomarkers of allergic diseases. Allergy. 2021;76(12):3659–86.
- Akdis CA. Does the epithelial barrier hypothesis explain the increase in allergy, autoimmunity and other chronic conditions? Nat Rev Immunol. 2021;21(11):739–51.
- 31. Celebi Sozener Z, et al. Epithelial barrier hypothesis: effect of the external exposome on the microbiome and epithelial barriers in allergic disease. Allergy. 2022;77(5):1418–49.
- Nur Husna SM, et al. Nasal epithelial barrier integrity and tight junctions disruption in allergic rhinitis: overview and pathogenic insights. Front Immunol. 2021;12:663626.
- Hellings PW, Steelant B. Epithelial barriers in allergy and asthma. J Allergy Clin Immunol. 2020;145(6):1499–509.
- Zhu TH, et al. Epithelial barrier dysfunctions in atopic dermatitis: a skin– gut–lung model linking microbiome alteration and immune dysregulation. Br J Dermatol. 2018;179(3):570–81.
- Liu H, et al. Adhesion promotes allergic rhinitis CD4 + IL4 + T cell differentiation via ICAM1 and E-selectin. Am J Rhinol Allergy. 2022;36(4):521–8.
- Yao Y, Wei R, Jiang H. Febuxostat alleviates allergic Rhinitis by inhibiting inflammation and monocyte adhesion in human nasal epithelial cells via regulating KLF6. Evidence-based Complement and Alternative Med (eCAM). 2022. https://doi.org/10.1155/2022/9092311.
- Bachert C, Wagenmann M, Holtappels G. Cytokines and adhesion molecules in allergic rhinitis. Am J Rhinol. 1998;12(1):3–8.
- Nakazato T, et al. Gendoo: functional profiling of gene and disease features using MeSH vocabulary. Nucleic Acids Res. 2009;36:166–9.
- Zhang YQ, et al. SoFDA: an integrated web platform from syndrome ontology to network-based evaluation of disease-syndrome-formula associations for precision medicine. Sci Bull. 2022;67(11):1097–101.
- Serna-Rodríguez MF, et al. The role of damage associated molecular pattern molecules (DAMPs) and permeability of the blood-brain barrier in depression and neuroinflammation. J Neuroimmunol. 2022. https://doi. org/10.1016/j.jneuroim.2022.577951.
- Cristofori F, et al. Anti-inflammatory and immunomodulatory effects of probiotics in gut inflammation: a door to the body. Front Immunol. 2021;12:578386.
- Nguyen SMT, et al. Mechanisms governing anaphylaxis: inflammatory cells, mediators, endothelial gap junctions and beyond. Int J Mol Sci. 2021;22(15):7785.

- Petecchia L, et al. Cytokines induce tight junction disassembly in airway cells via an EGFR-dependent MAPK/ERK1/2-pathway. Lab Invest. 2012;92(8):1140–8.
- Souza PS, et al. Physical exercise attenuates experimental autoimmune encephalomyelitis by inhibiting peripheral immune response and bloodbrain barrier disruption. Mol Neurobiol. 2017;54:4723–37.
- Michielan A, D'Incà R. Intestinal permeability in inflammatory bowel disease: pathogenesis, clinical evaluation, and therapy of leaky gut. Med Inflam. 2015. https://doi.org/10.1155/2015/628157.
- Stephens M, von der Weid P-Y. Lipopolysaccharides modulate intestinal epithelial permeability and inflammation in a species-specific manner. Gut Microbes. 2020;11(3):421–32.
- Steelant B, et al. Histamine and T helper cytokine–driven epithelial barrier dysfunction in allergic rhinitis. J Allergy Clin Immunol. 2018;141(3):951– 63. e8.
- Wang X, et al. Network pharmacology to uncover the biological basis of spleen qi deficiency syndrome and herbal treatment. Oxid Med Cellular Longev. 2020. https://doi.org/10.1155/2020/2974268.
- Husna SMN, et al. IL-4/IL-13 axis as therapeutic targets in allergic rhinitis and asthma. PeerJ. 2022;10:e13444.
- Kong Y, et al. SymMap database and TMNP algorithm reveal Huanggui Tongqiao granules for allergic rhinitis through IFN-mediated neuroimmuno-modulation. Pharmacol Res. 2022;185:106483.
- 51. Racanelli AC, et al. Autophagy and inflammation in chronic respiratory disease. Autophagy. 2018;14(2):221–32.

Publisher's Note

Springer Nature remains neutral with regard to jurisdictional claims in published maps and institutional affiliations.

Ready to submit your research? Choose BMC and benefit from:

- fast, convenient online submission
- thorough peer review by experienced researchers in your field
- rapid publication on acceptance
- support for research data, including large and complex data types
- gold Open Access which fosters wider collaboration and increased citations
- maximum visibility for your research: over 100M website views per year

At BMC, research is always in progress.

Learn more biomedcentral.com/submissions

