REVIEW

Open Access

Medicinal plants and natural products for treating overactive bladder



Huanxian Chen¹, Maggie Pui Man Hoi^{1,2} and Simon Ming Yuen Lee^{1,2,3*}

Abstract

Background Overactive bladder (OAB) presents a high prevalence of 16–18% worldwide. The pathophysiology of OAB is still poorly understood while effective therapy or countermeasure are very limited. On the other hand, medicinal plants and herbal remedies have been utilized for treating lower urinary tract symptoms (LUTS) in both Eastern and Western cultures since ancient times. In recent years, accumulating progress has also been made in OAB treatment research by using medicinal plants.

Methods Relevant literature on the studies of medicinal plants and herbs used to treat OAB was reviewed. The medicinal plants were summarized and categorized into two groups, single-herb medications and herbal formulations.

Results The present review has summarized current understanding of OAB's pathophysiology, its available treatments and new drug targets. Medicinal plants and natural products which have been used or have shown potential for OAB treatment were updated and comprehensively categorized. Studies on a wide variety of medicinal plants showed promising results, although only a few phytochemicals have been isolated and identified. Until now, none of these herbal compounds have been further developed into clinical therapeutics for OAB.

Conclusions This review provides the basis for discovering and designing new phytopharmaceutical candidates with effective and well-tolerated properties to treat OAB. Increasing evidences indicate new strategies with alternative herbal treatment for OAB have high efficacy and safety, showing great promise for their clinical use. Future studies in a rigorously designed controlled manner will be beneficial to further support the eligibility of herbal treatment as OAB therapeutics.

Keywords Medicinal plants, Natural products, Overactive bladder

*Correspondence:

Simon Ming Yuen Lee

simon-my.lee@polyu.edu.hk

¹ State Key Laboratory of Quality Research in Chinese Medicine, Institute of Chinese Medical Science, University of Macau, Macao, China

² Department of Pharmaceutical Sciences, Faculty of Health Sciences,

University of Macau, Macao, China

³ Department of Food Science and Nutrition, The Hong Kong Polytechnic University, Hong Kong, China

Introduction

Lower urinary tract symptoms (LUTS) impact over 50% of the global adult population [82]. These symptoms emcompass storage, voiding, and post-micturition symptoms. Notably, overactive bladder (OAB) syndrome is classified as a specific subset within the domain of storage symptoms [2]. According to the International Continence Society (ICS), OAB describes the symptom complex of urinary urgency, often accompanied by increased frequency and nocturia, with or without urgency urinary incontinence, occurring in the absence of urinary tract infection or other obvious pathological coditions [54]. OAB is reconginized as a highly prevalent, troublesome



© The Author(s) 2024. **Open Access** This article is licensed under a Creative Commons Attribution 4.0 International License, which permits use, sharing, adaptation, distribution and reproduction in any medium or format, as long as you give appropriate credit to the original author(s) and the source, provide a link to the Creative Commons licence, and indicate if changes were made. The images or other third party material in this article are included in the article's Creative Commons licence, unless indicated otherwise in a credit line to the material. If material is not included in the article's Creative Commons licence and your intended use is not permitted by statutory regulation or exceeds the permitted use, you will need to obtain permission directly from the copyright holder. To view a copy of this licence, visit http://creativecommons.org/licenses/by/4.0/. The Creative Commons Public Domain Dedication waiver (http://creativecommons.org/publicdomain/zero/1.0/) applies to the data made available in this article, unless otherwise stated in a credit line to the data.

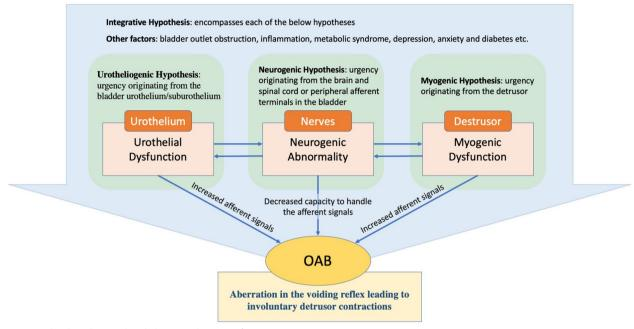


Fig. 1 Pathophysiology and underlying mechanisms of OAB

and distressing condition. Its incidence tends to rise with age and it exerts a remarkable impact on quality of life (QOL). OAB affects both male and female equally, resulting in a large economic burden on individuals and society, in terms of the direct health care costs and lost productivity.

Presently, clinical strategies for pharmacotherapy of OAB are still limited to antimuscarinics and β 3 agonists. Due to associated risks and adverse effects of conventional medicines, the use of alternative therapies to treat diseases nowadays has witnessed a rapid increase. Compared to synthetic chemicals, phytochemical compounds from medicinal plants are usually less expensive, less toxic and present less side effects. Ethnopharmacology has been applying traditional medicine and natural products for disease management. For instance, some currently used drugs, like aspirin, artemisinin, and digoxin, are deprived from plant extracts. Some regimens and single-herb medications of Traditional Chinese Medicine (TCM) have exhibited efficacy in managing symptoms associated with OAB. Natural phytochemicals enable the maintenance of a biological balance and avoid drug accumulation in the body [12]. Additionally, a remarkable increase in the use of medicinal plants and natural products to treat OAB has been observed. [12, 34, 96]. Herein, we review and summarize the body of evidence, obtained through traditional application and modern scientific methodology, which supports the use of medicinal plants, natural products and herbal formulations for the treatment of OAB. The summary and consolidation of the existing scientific data would greatly facilitate improvement of future research and offer OAB patients a wider range of potentially improved alternative therapies.

Pathophysiology of OAB

At present, the etiology of OAB is largely considered idiopathic, and its underlying pathophysiology remains poorly comprehended, necessitating ongoing research endeavors. Two possible origins of OAB symptoms were proposed by the ICS: (1) reduced ability to process the afferent signals in the brain (the neurogenic hypothesis); and (2) abnormally enhanced afferent signals from the bladder and/or urethra: elevated afferent activity is considered to be associated either with aberration in the urothelium receptor function and neurotransmitter release (the urethrogenic hypothesis) or with aberration in myocyte excitability (the myogenic hypothesis) [123] (Fig. 1).

1. The urotheliogenic hypothesis

The urotheliogenic hypothesis refers to dysfunctions in signal molecules and ion channels within the urothelium. The urothelium not only acts as a protective barrier but also functions as a sensor to thermal, mechanical, and chemical stimuli. In the absence of a healthy urothelium, there may occur an elevation in spontaneous detrusor activity [107]. Through different receptors and transient receptor potential (TRP) channels, the urothelial cells respond to mechanical and chemical stimuli such as bradykinin, purines, norepinephrine, and acetylcholine (Ach), stimulating nearby afferent nerves. Abnormalities in the function of urothelium receptor and the release of neurotransmitter as well as in the sensitivity and coupling of the suburothelial interstitial result in involuntary contractions and manifestation of OAB symptoms [123, 166].

2. The myogenic hypothesis

The myogenic hypothesis posits that impaired function of the myocytes in the detrusor muscle may cause elevated excitability, hence leading to the occurrence of uncontrolled contractions [123]. Studies have demonstrated that myocytes obtained from the bladders of patients with detrusor overactivity (DO) display enhanced excitability and an amplified response to stimuli [23]. According to Drake et al. [37], it is hypothesized that DO could arise from histological alterations in the detrusor, resulting in abnormal electrical coupling of smooth muscle cells. Consequently, physiological micromotions get synchronised and transform into active involuntary contraction in the detrusor [59]. Bladder smooth muscle cells are interconnected through gap junction channels, predominantly composed of connexins, enabling their coupling. Although the involvement of connexins (Cxs) in the pathophysiology of OAB requires further study, Cx45 and Cx43 appear to be the most prominent Cxs expressed in human detrusor smooth muscle (DSM) cells [37, 111], and an increased Cx43 expression has been detected in individuals with neurogenic DO and urinary symptoms [8, 119].

3. The neurogenic hypothesis

The neurogenic hypothesis considers the abnormal management of afferent signals. In this case, urgency originates from the brain and spinal cord or peripheral afferent terminals in the bladder. Suprapontine lesions including cerebrovascular and neurodegenerative diseases like stroke and Parkinson's disease, could cause aberrant central nervous system (CNS) activation and then lead to inappropriate excitation of the detrusor. Urinary retention occurs as a result of a spinal cord lesion, which eliminates voluntary and supraspinal control over the process of micturition [117, 123]. On the other hand, several specific neurotransmitters and related receptors participate in afferent signal transduction, such as muscarinic receptors and β 3 adrenergic receptors. Among muscarinic receptors, M₂ and M₃ are the major subtypes expressed in the bladder [20]. Patients with idiopathic DO and painful bladder syndromes exhibit an elevated expression of M_2 and M_3 receptors in the bladder, and there is a notable correlation between the density of suburothelial M2 and M3 receptors and clinical urgency scores [109]. β 3 adrenergic receptors is the dominant β -receptor subtype in the bladder [163], and expression of β 3 adrenergic receptors in the bladder was strongly correlated with OAB-related symptoms [164].

4. The integrative hypothesis

The integrative hypothesis includes each of the above hypotheses since each of the components is likely to contribute to the pathophysiology of OAB considering the sophistication of mechanisms involved in micturition. Various potential triggers could induce local contractions (micromotions) in detrusor which are then transmitted to the bladder wall [35], resulting in occurrence of the sense of urgency. On the other hand, different other pathological and physiological conditions such as bladder outlet obstruction (BOO), inflammatory reactions, metabolic syndrome (such as diabetes), depression and anxiety also take part in the pathophysiology of OAB [106, 137]. Therefore, when patients present OAB symptoms, it is of utmost importance to conduct a comprehensive evaluation aimed at identifying and ruling out potential underlying causes.

Current treatments for OAB

Various treatment options exist for OAB considering it involves multiple mechanisms. It is governed mainly by the severity of symptoms and the the extent to which it negatively affects patient's quality of life (Table 1). General lifestyle changes have been suggested as a first-line therapy in all OAB patients; while pharmacotherapy or medications, including anticholinergics/antimuscarinics and β_3 adrenergic agonists, are the mainstream treatment for OAB, based on their pharmacological efficacy both in theory and clinical application. They are regarded as second-line therapy for OAB. Third-line OAB therapy refers to neuromodulation of the nerves that control bladder function.

1. Lifestyle intervention, behavioral treatments and bladder training

The lifestyle intervention includes smoking termination, body weight reduction, timed voiding, modifying fluid intake, eliminating bladder irritants such as carbonated drinks and caffeine, adjusting bowel movements to avoid constipation and sprains during bowel movements and sleep [61, 101]. As for

Table 1 Therapy options for OAB [1, 94]

Level of therapy	Route	Treatment	Proposed mechanism of action
First-line therapy	Behavioral	Avoidance of bladder irritants, bladder retraining, pelvic floor physical therapy and biofeedback	Decreases irritation
Second-line therapy	Oral	Antimuscarinics	Suppresses detrusor muscle contractions
	Transdermal	Beta-3 Agonist	Relaxes detrusor smooth muscle
		Antimuscarinics	Suppresses detrusor muscle
Third-line therapy*	Neuromodulation	Sacral neuromodulation (SNS)	Unknown, electrically activates somatic afferent nerves in spinal nerve root
		Percutaneous tibial nerve stimulation (PTNS)	Unknown, electrically activates somatic afferent nerves in spinal nerve root
	Intravesical	Intradetrusor on botulinumt oxin A (Botox $^{\circledast})$ injection	Paralyzes detrusor muscle

*May be offered to carefully selected patients who have failed first-line and second-line therapy, or who are not able to tolerate medications due to contraindications or adverse effects

behavioral treatment, patients are trained to improve their ability to control and thereby disrupt or inhibit detrusor contraction. Pelvic floor muscle training (PFMT) could help inhibit pelvic floor contraction on the detrusor, therefore, ameliorating urgency and urgerelated incontinence [99]. Bladder training is appled for cognitively and physically capable adults to further improve detrusor overactivity and regain continence by training them to gradually increase time interval between urinations [105, 121]. These practices mentioned must be accomplished daily with motivation and patience. If they fail to improve or control the symptoms, then pharmacotherapy or medications are added.

2. Anticholinergic or antimuscarinics drug

Drugs that inhibit acetylcholine-induced involuntary detrusor contractions are currently the mainstay treatment options for OAB. Anticholinergics were the first OAB pharmacotherapy on the market and present the largest available dataset [142]. It is widely recognised that normal bladder contraction in human is modulated primarily by stimulation or activation of muscarinic receptors within the detrusor muscle [17, 165]. The predominant cholinoceptors present in urinary bladder are M₂ receptors, while its contraction is mainly mediated by the minor population of M_3 receptors [165]. Therefore, M₃-selective antimuscarinic agents (such as darifenacin and solifenacin) offer the first-line treatment for OAB, acting through competitively antagonizing acetylcholine at the M_3 receptors in the DSM to inhibit DO [10]. However, regrettably, these M₃-selective anti-muscarinic agents clinically result in various significant adverse reactiosns in many patients, including paralysis of accommodation, tachycardia, constipation, and dry mouth [11].

3. β3-adrenergic agonistic drug

During the urine storage stage in the bladder, norepinephrine (noradrenaline) is released by the sympathetic nerves and binds to the β 3-adrenergic receptors on the DSM, exhibiting inhibitory action, which results in the bladder relaxation [43, 57]. Mirabegron is the only approved drug that acts as a effective and selective β 3-adrenoceptor agonist. It is thought to relax the DSM by directly activating the β 3 adrenergic receptors, which subsequently results in elevated cAMP and adenylyl cyclase levels in the tissue. In OAB rat models, mirabegron increases the average voiding volume in each urination, decreases the frequency of non-voiding contraction and enhances the bladder capacity without deranging discharge. Mirabegron could contribute to reduced annulled incidence; therefore, it can be applied in patients who previous anticholinergic/antimuscarinic discontinue therapy [14, 39, 124, 125, 141]. Common adverse effects of mirabegron include urinary tract infections, tachycardia, headache, and diarrhoea [150].

4. Neuromodulation and onabotulinum toxin A (Botox[®]) therapy

When patients fail first- and second-line OAB therapy, their conditions are regarded as refractory. Particularly, these patients show inadequate response to behavioral therapy. They also demonstrate either lack of response to medications (at least two types) or intolerance of medications (due to contraindications or adverse effects). Neuromodulation or onabotulinum toxin A (Botox[®]) therapy may be used for the carefully selected refractory patients. There are three different types of neuromodulation

therapy, namely: peripheral tibial nerve stimulation (PTNS), sacral neuromodulation (SNS), and temporary chemodenervation of the bladder detrusor muscle. However, the treatment benefits are often counteracted by frequent and moderately severe adverse events such as lead migration, pain at the stimulator and lead sites, infection/irritation, electric shock, the requirement for additional surgeries, urinary tract infections (UTIs), dysuria, and hematuria etc. Onabotulinum toxin A (Botox[®]) therapy refers to injecting a chemodenervation agent, Botox® (Allergan, Inc., Irvine, CA, USA), into the bladder, which was approved by FDA for idiopathic OAB in 2013. Onabotulinum toxin A is originated from a bacterium Clostridium botulinum and it binds to peripheral cholinergic terminals at the presynaptic membrane of the neuromuscular junction to inhibit acetylcholine release. This action causes muscle fibers paralysis until new fibers grow, thus temporarily affecting the myocytes in the bladder wall [94, 130, 153].

The current treatments for OAB present various limitations or side effects in clinical use. Hence, there is a strong rationale for the exploration and development of novel treatment strategies that aim to optimize therapeutic efficacy against OAB while simultaneously minimizing adverse reactions and side effects associated with effective dosages. Medicinal plants play an important role in this aspect since they have a long tradition in LUTS treatment. The screening and mechanistic elucidation of herbal drugs will greatly value OAB therapy.

New drug targets for OAB treatment

Increasing research suggests that the etiology of OAB is multifactorial, necessitating the continued exploration of new drug candidates. Several new drug targets and cellular pathways in the urinary bladder to treat OAB have been proposed recently, as follow: (1) Modulators of cyclic nucleotide (cyclic adenosine monophosphate and cyclic guanosine monophosphate) that mediate adenosine triphosphate (ATP) release from bladder wall tissues, such as P2X3 receptor antagonists and nitric oxide (NO)sensitive soluble guanylyl cyclase (sGC) activator; (2) new targets for \$3 agonists, including the bladder muscularis mucosa and bladder wall blood vessels; (3) Various TRP channels (TRPV₁, TRPV₄, TRPM₈, TRPA₁, and TRPM_{A}) and the effects of their mediators (antagonists) on detrusor overactivity; (4) Large and small conductance Ca²⁺-activated K⁺ channels (BK and SK channels, respectively) and their impacts on spontaneous contractions; (5) Antioxidants that function to inhibit oxidative stress pathways; (6) Antifibrosis agents that directly or indirectly modulate the TGF- β pathway, namely the canonical fibrosis pathway [9, 47, 158].

Recent research shows that medicinal plants and herbs could provide more efficacious treatment options with less side-effects. And they have been found to act on different targets or pathways compared to synthetic drugs. Current scientific evidence has demonstrated that a fair number of medicinal plants and natural products with efficacy of treating OAB act via one or a few of the targets mentioned above. Effects and mechanisms of various medicinal plants on OAB treatment from existing studies are summarized in Tables 2 and 3.

Medicinal plants and natural products for OAB treatment

Literature reviews show a significant amount of research addressing the potential application of medicinal plants and natural products in OAB treatment [12, 34, 96]. A wide variety of medicinal plants have been employed to treat OAB in various regions and countries throughout different historical periods. Clinical evidence as well as preclinical in vitro and in vivo investigation have demonstrated that medicinal plants and/or their active ingreidents are efficacious for alleviating OAB. Additionally, herbs or medicinal plants are usually combined into therapeutic formulas in accordance with the theories of traditional medicine. TCM practitioners believe in "synergistic" or "emergence" effect when using herbal formulations, which are considered more effective and comprehensive in the treatment of diseases than single herbs alone. In this section, singleherb medications and herbal formulations for OAB treatments are reviewed and summarized in Tables 2 and 3 respectively. And the illustration of their possible intervention mechanisms in the unrinary bladder is shown in Fig. 2.

Single-herb medications for OAB treatment *Alpinia oxyphylla*

Alpinia oxyphylla is known as "yì zhì (益智)" in Chinese. For centuries, the capsular fruit of this plant has been widely utilized in TCM to address specific symptoms of urinary incontinence, including frequency, urgency, and nocturia. Izalpinin, a flavonoid isolated from the fruit of *Alpinia oxyphylla*, was found to antagonized Carbacholinduced contractions concentration-dependently on rat bladder detrusor strips, which is due to its muscarinic receptor antagonistic action [168].

Artemisia monosperma (Wormwood)

This plant thrives extensively in the Arabian desert and has been deemed as an antispasmodic and anthelmintic in traditional medicine. It is also applied to treat hypertension. An isolated flavanone from *Artemisia monosperma*, 7-O-Methyleriodictyol, inhibited the amplitude of the phasic contractions in a dose-dependent

Plant/herbal drug	Family	Common Name	Part used	Effect(s)	Study object(s)	Therapeutic target(s)/ mechanism(s)	References
Alpinia oxyphylla	Zingiberaceae	Sharp-leaf galangal, yì zhì 益智	Fruit (izalpinin)	Antagonized Carbachol- induced bladder strip contractions concentra- tion-dependently	Rat bladder detrusor strips	Muscarinic receptor antagonistic action	[168]
Artemisia monosperma	Compositae	Wormwood	Aerial parts (7-O-methyl- eriodictyol)	Reduced bladder tone	Rat isolated bladder	NA	[3]
Artemisia vulgaris	Compositae	Common mugwort, wild wormwood, and felon herb	Aerial parts	Inhibited carbachol induced bladder contrac- tions	Rabbit urinary bladder tissues/ strips	Mediation via dual, anticholinergic and Ca ²⁺ antagonist mechanisms	[78]
Aspalathus linaeris	Fabaceae	Rooibos (meaning "red bush")	Aerial parts	Inhibited carbachol induced bladder contrac- tions	Rabbit urinary bladder tissues/ strips	Via dominant KATP chan- nel opening and weak Ca ²⁺ channel blockade pathways	[78]
Astragalus membranaceus Leguminosae	: Leguminosae	Milkvetch or Huangqi, huáng qí 黄芪	Root (Astragalus polysac- charides, APS and Astra- galoside I, AS-IV)	Ameliorated urinary frequency	CYP-induced OAB female mice model	Modulation of urothelial wound healing	[32]
Bletilla striata	Orchidaceae	Chinese ground orchid, bái jī 白笈	Pseudobulbs	Reduced AWR scores and amplitude of bladder detrusor-EMG, extended micturition interval and increased storage of urine	Zymosan-induced cysti- tis in female rats	A	[97]
Bridelia ferruginea	Euphorbiaceae	Bridelia; Kirni, Kimi (Hausa), Maren (Fulani), Iralodan (Yoruba), and Oha, Ede, Ola in Igbo	Leaf (ethanol extracts)	Reduced KCl induced bladder contractile response	Rat bladder smooth muscle	Blockade of purinergic neurotransmission	[116]
Bryophyllum pinnatum	Crassulaceae	Airplant, life plant, Mother of Thousands, Miracle Leaf	Leaf	 Reduced the electri- cally and carbachol- induced porcine DSM contractile response Improved OAB symptoms, reduced micturition frequency in postmenopausal women The flavonoid fraction decreased the porcine detrusor contractility dose- and time-depend- ently 	 Porcine detrusor strips 20 postmenopau- sal female with OAB or urgency-dominant mixed urinary inconti- nence (MUI) Porcine detrusor strips 	1. NA 2. NA 3. NA	1. [129] 2. [18] 3. [48]

Ħ
Jen
<u> </u>
reat
tre
5
ō
ad
Q
é
÷
rac
Ą
Ó
tions for overactive
SC
ð
ati
dica
e
me
-9
e
6
Ð
;⊑
S
2
Ð

Plant/herbal drug	Family	Common Name	Part used	Effect(s)	Study object(s)	Therapeutic target(s)/ mechanism(s)	References
Camellia sinensis	Theaceae	Green tea	Leaf (EGCG)	 Restored ovariectomy (OVX)-induced bladder dysfunction dose- dependently Mitigated storage dys- function, and protected the bladders from Meta- bolic syndrome (MetS) and OVX-induced inter- stitial fibrosis changes, alleviated bladder 	 Surgical menopause- induced OAB rat model Rat model with MetS and ovarian hormone deficiency 	 Antioxidant, anti- fibrosis and anti-apopto- sis effects Mitochondria and ER apoptosis pathways 	1. [72] 2. [89]
Cananga odorata	Annonaceae	Ylang-ylang	Flower	Inhibited EFS and ago- nists induced urinary bladder contractile effects	In vitro: male Sprague– Dawley rats detrusor muscle strips In vivo: rabbit	c-AMP pathway	[6/]
Cannabis sativa	Cannabaceae	Hemp	Whole plant (tetrahydro- cannabinol, THC and can- nabidiol, CBD)	 Decreased urinary urgency, the number and volume of incon- tinence episodes, frequency and nocturia, improved patient spasticity and quality of sleep Reduced urge inconti- nence episodes Reduced nicturia episodes, voids/ day, and the daytime voids, improved PGIC Cannabidiol inhibited cholinergic-induced bladder smooth muscle contractions 	1. 15 patients with advanced MS and refractory LUTS 2. 630 MS patients 3. 135 patients with MS 3. 135 patients with MS 4. Strips cut from male Wistar rats and the human bladder body	1. NA 2. NA 3. NA 4. Modulation of TRPV1 in rats but not in humans	1. [24] 2. [46] 3. [76] 4. [26]
Capsicum annuum	Solanaceae	Chili pepper	Fruit	Improved clinical or uro- dynamic symptoms in 84.3% of the patients	A meta-analysis of 8 open and 2 placebo- controlled human clini- cal trials involving 200 patients with LUTS	۲	[36]
Citrus depressa	Rutaceae	Shekwasha	Fruit (Nobiletine)	Decreased micturition frequency	CYP-induced cystitis rats	The increase in intracel- Iular cAMP in the bladder	[67]

Table 2 (continued)							
Plant/herbal drug	Family	Common Name	Part used	Effect(s)	Study object(s)	Therapeutic target(s)/ mechanism(s)	References
Cucurbita pepo	Cucurbitaceae	Pumpkin	Seed (oil)	 Reduced bladder pressure, increased bladder compliance, reduced urethral pressure Reduced the degree of OABSS Relieved BPH symp- toms with no side effects 	 Rabbit 45 volunteers (male: female = 25:20; age 41-80 years) 73 patients with BPH aged ≥ 50 years (single- blind randomized) 	1. NA 2. NA 3. NA	1. [173] 2. [113] 3. [169]
Cyclotrichium niveum	Lamiaceae	Külotu (dag nanesi)	Aerial parts (essential oil)	Relaxed carbachol pre- contracted bladder strips	Rabbit bladder strip	NA	[29]
Euphorbia resinifera	Euphorbiaceae	African Spurge, Euphor- bium, Resin Spurge	Resin (Resiniferatoxin, RTX)	 Reduced bladder pain, and increased MCC; no significant improve- ment in frequency, nocturia, incontinence or FDC Increased pain sensa- tion, decreased bladder cions, frequency, and increased nocicep- tive behaviors 	1. A meta-analysis of 7 trials of 355 patients with either IC or DO 2. Female Sprague-Daw- ley rats	1. NA 2. NA	1. [52] 2. [126]
Galium aparine	Rubiaceae	cleavers	Aerial parts	Traditionally used in cystitis	NA	AA	[25]
Ganoderma lucidum	Ganodermataceae	Reishi (in Japan) or líng zhī 灵芝 (in China) mushroom	1. Fruit body 2. Spore	 Improved IPSS in men with LUTS Counteracted the negative effects of ischemia/reperfusion (I/R) on bladder compli- ance and contractile responses 	 50 male volun- teers, > 50 years old (double-blind, placebo- controlled randomized and dose-ranging) 2. In vivo I/R rabbit model 	1. NA 2. Antioxidant effects	1. [114] 2. [90]
Glycine max	Fabaceae	Soybean	Seed (Daidzein and Gen- istein, phytoestrogens)	 Genistein relaxed detrusor contracted with the muscarinic receptor agonist A reduced risk of LUTS was associated with dietary intake of soy isoflavones Reduced detrusor con- tractions induced by EFS dose-dependently 	 I. Isolated strips of rabbit detrusor A Cross-sectional study on 2000 elderly Chinese men Whole rat urinary blad- ders: in vivo treatment, ex vivo contractility examination 	 Inhibition of voltage operated Ca²⁺ channels (VOCCs) NA Activation of large and small conductance K⁺(Ca) channels 	1. [120] 2. [155] 3. [147]

Chen et al. Chinese Medicine

(2024) 19:56

Plant/herbal drug	Family	Common Name	Part used	Effect(s)	Study object(s)	Therapeutic target(s)/ mechanism(s)	References
Hippophae rhamnoides	Elaeagnaceae	Seaberry, sea buckthorn	Fruit	 Ursolic acid and isor- hamnetin 7-0-rhamuno- side inhibited Carbachol and TGF-β-induced constriction Improved emotional parameters associated with urinary dysfunction 	1. Rat bladder muscle strips; human bladder smooth muscle cells 2. Japanese male and female with mild urinary dysfunction	 Ursolic acid and related compounds in seaberry extract may directly bind to the TGF-β receptor 2. NA 	1. [132] 2. [140]
Hypericum perforatum	Hypericaceae	St John's wort	Flowering top	Inhibited EFS-induced contractility	Rat urinary bladder strips	The inhibitory effect on excitatory transmis- sion involve opioid receptors, at least partly	[27]
Perilla frutescens	Lamiaceae	Beefsteak plant	Leaf	Increased in the micturi- tion interval, improved frequent urination	Female SHR rats	Improvement of the urothelial pres- ence, anti-inflammatory effects	[84]
Peucedanum japonicum	Apiaceae	Coastal hog fennel	Whole plant extract / Isosamidin	1. The extract inhibited agonist-induced rabbit bladder contractile response; decreased micturition frequency 2. Isosamidin inhibited phenylephrine-stimu- lated contractions dose- dependently 3. The extract improved IPSS-QOL score; improved nocturia, and OABSS-2	 Rabbit bladder strips; acetic acid-induced hypertensive bladder in rats Human bladder and prostate strips from 9 to 10 male patients 20 patients (male, ag e >50 years, with untreated LUTS, and no serious complica- tions 	1. NA 2. NA 3. NA	1. (Ito Y, 2013) 2. [139] 3. [74]
Potentilla chinensis	Rosaceae	Chinese Cinquefoil	Aerial part (aqueous extract)	 Attenuated RA- induced DO in rats Attenuated DO in rats with hemorrhagic cystitis 	 RA-induced DO in rats CYP-induced hemor- rhagic cystitis in rats 	1. Inhibition on the release of trans- mitters from afferent and efferent fibres; influence on the exocy- totic process depending on SNARE protein activity on SNARE protein activity on the release of trans- mitters from afferent and efferent fibres; antioxidant effects	1. [156] 2. [73]

Table 2 (continued)							
Plant/herbal drug	Family	Common Name	Part used	Effect(s)	Study object(s)	Therapeutic target(s)/ mechanism(s)	References
Puerariae lobatae	Leguminosae	Kudzu, Gegen, gé gèn 葛 根	Dried root (water extract)	 Induced detrusor relaxation in urothelium- independent manner Improved DSM over- activity 	 Isolated rat bladder strips Male SHR rats 	 NA Neurogenic and anti- muscarinic (M3 receptor) mechanisms 	1. [92] 2. [175]
Rhois aromatica	Anacardiaceae	Sweet sumach bark	Whole plant	Inhibited Carbachol and KCI-induced contrac- tions	Rat and human bladder	Direct antagonistic effect on muscarinic receptors	[21]
Salvia cinnabarina	Lamiaceae	Cinnabar Sage	Aerial parts (3,4-secoisop- imar-4(18),7,15-triene- 3-oic acid)	Inhibited EFS-contratile response in a dose- dependent manner	Male Wistar rat bladders	NO production	[28]
Serenoa repens	Palmae	Saw palmetto	Fruit	 Improved bladder voiding and LUTS, IPSS and NIH-CPSI, as well as erectile function Decreased contractil- ity and hyperplasia, improved restructure and reduced cell prolif- earation in the bladder Improved IPSS- QOL score, nocturia, and OABSS-2 Alleviated daytime frequency and nocturia NA 	 591 patients with chronic benign prostate conditions related to inflammation 2. Obese male Wistar rats induced by high- carbohydrate diet 3. 20 male patients with untreated LUTS, with untreated LUTS, S. NA 	1. NA 2. NA 3. NA 4. NA 5. Antiandrogenic action, anti-inflammatory/ anti-oedematous effect, prolactin signal modula- tion in benign prostatic hyperplasia	1. [51] 2. [41] 3. [74] 5. [50]
Silybum marianum	Asteraceae	Silymarin	Seed	Reduced contractile response in cystitis	CYP-induced cystitis rat model	Antioxidant and anti- inflammatory effects	[40]
Solanum lycopersicum	Solanaceae	Saladette tomato	Fruit (lipidic extract)	Decreased contractil- ity and hyperplasia, improved smooth muscle fiber structure and reduced cell prolif- eration in the bladder	High-carbohydrate diet induced obese Wistar rats (male)	A	[41]
Solidaginis virgaurea	Asteraceae	European golden rod	Whole plant	Inhibit Carbachol and KCI-induced contrac- tions	Rat and human bladder strips	Direct antagonistic effect on muscarinic receptors	[21]

Plant/herbal drug	Family	Common Name	Part used	Effect(s)	Study object(s)	Therapeutic target(s)/ mechanism(s)	References
Uncariae Ramulus Cum Uncis	Rubiaceae	Gambir Plant, gõu tén g 钩藤	Branch with hooks (Rhyn- chophylline)	 Inhibited the contrac- tion of urinary bladder strips Reduced the maxi- mum bladder capacity, bladder filling pressure, leak point pressure, contraction frequency, and motility index 	 Isolated rat urinary bladder strips Rats with infravesical outflow obstruction 	 Blockade of L-type cal- cium channel and activa- tion of calcium-activated potassium channel 2. Blockade of L-type cal- cium channels and acti- vation of big- conduct- ance calcium-activated potassium channels 	2.[71]
Vaccinium corymbosum	Ericaceae	Blueberry	Fruit	Prevented the progres- sion of bladder dysfunc- tion resulting from BOO	BOO rats	Antioxidation and the inhibition of bladder remodeling	[108]
Vanilla planifolia	Orchidaceae	Vanilla	Fruit (oil)	Vanilla oil reduced serum catecholamine levels and urination frequency in rats under light ure- thane anesthesia	Sprague–Dawley rats	Reduction of sympa- thetic activity	[138]
Wits vinifera	Vitaceae	Grape	Fruit (grape suspension, Resveratrol)	 Protective effects on the decreased contractile response of isolated bladder strips to a field stimulation (FS) induced by H₂O₂ Reversed increases in non-voiding contrac- tions, post-voiding pressure and voiding frequency; lowered ROS levels and serum lipid per-oxidation in bladder tissues Resveratrol improves OAB 	1. Male rabbit bladders 2. Obese mice 3. Rats with chronic prostatitis	 Protection of the citrate synthase to the oxidative effects of H₂O₂ activity of the muscle Anti-oxidant effects Anti-oxidant effects Downregulation SCF, c-Kit and p-AKT 	1. [44] 2. [6] 3. [167]
Zea mays	Poaceae	Purple corn	Flowering top (stigma), corn silk	Traditionally used in cystitis	NA	NA	[30]
NA not available							

Table 2 (continued)

Formulation	Plant/herbal drug	Family	Common name	Part used	Effect	Study object(s)	Therapeutic target(s)/ mechanisms	References
TCM formulat	TCM formulations (Proprietary Chinese medicine)	ese medicine)						
Bu-Zhong-Yi- Qi-Tang (补中	Astragalus mem- branaceus	Leguminosae	Milkvetch or huáng qí 黄芪	Roots	 Co-treatment with BZYQT and SPXS significantly improved 	1. 21 OAB patients 2. 28 female OAB	NA	1. [95] 2. [91]
益 气汤)	Atractylodes macro- cephala	Asteraceae	bái zhú 白术	Roots	the frequency of voiding, urgency and urge incontinence as well	patients with pattern of collapse from Qi		3. [33]
	Panax ginseng	Araliaceae	Ginseng, rén shēn 人参	Root	as increased the volging volume and QOL 2. Significantly improved OABSS	aenciency 3. 34 patients with OAB with Qi		
	Angelica sinensis	Apiaceae	Chinese Angelica Root, dāng guī 当归	Root	and OOL after 4 weeks treatment 3. Co-treatment with BZYOT	deficency syndrome		
	Bupleurum chinense	Apiaceae	Bupleurum, hare's ear root, thorowax root, chái hú 柴胡	Root	and propiverine improved OAB symptoms and showed better effi- cacy than treatment with propiverine			
	Ziziphus zizyphus	Rhamnaceae	Jujube fruit, Chinese date, dà zǎo 大枣	Fruit				
	Citrus reticulata	Rutaceae	mandarin orange, chén pí 陈皮	Aged man- darin orange peel				
	Glycyrrhiza uralensis	Leguminosae	Chinese liquorice, gān cǎo 甘草	Roots				
	Cimicifuga foetida	Ranunculaceae	Foetid Bugbane, shēng má 升 麻	Rhizome				
	Zingiber officinale	Zingiberaceae	Ginger, shēng jiāng 生姜	Rhizome				

Formulation	Plant/herbal drug	Family	Common name	Part used	Effect	Study object(s)	Therapeutic target(s)/ mechanisms	References
Ba-Wei-Di- Huang-Wan (Rehmannia glutinosa	Scrophulariaceae	Chinese foxglove, dì huáng 地黄	Root tuber	1. Lowered plasma glucose level, par- tially reversed the increases in con-	1. Streptozotocin- induced diabetic rats	1. Alleviation of M2 receptor overexpres-	1. [144] 2. [66]
八味把黄丸); Hachi-mi-jio- gan	Cornus officinalis	Cornaceae	Asiatic dogwood, Japanese cornel, shān zhū yú 山茱萸	Dry ripe sarco- carp	tractile response to APE and the M2 receptor protein density 2. Inhibited acetylcholine-induced contraction	 Isolated rat bladder strips Female SHRs Female Wistar rats 	sion 2. Binding to mus- carinic receptors, 1,4-DHP receptors	3. [63] 4. [88] 5. [145]
	Dioscorea opposita	Dioscoreaceae	Chinese yam, shān yào 山药	Tuber or root	 Ameliorated the reduced void- ing interval, micturition volume, and bladder capacity induced by ATP 	with CYP-induced ongoing bladder overactivitv	and purinergic recep- tors 3 Reduction	
	Alisma orientale	Alismataceae	Asian water plantain, zé xiè 译犸	Rhizome	solution 4. Ameliorated CYP-induced ongo-	5. Exogenous SP-induced blad-	in expression of tach- ykinins and P2X3	
	Poria cocos (Schw.) Wolf	Polyporaceae	Hoelen, China root, fú líng 茯苓	Filaments under the cap	Ing praduer overlacitivity and acture ATP solution-induced hyperactivity on rats' prestimulated bladder	der riyperacumry in female Wistar rats	and INPVI receptors 4. Inhibition of the overexpres-	
	Paeonia suffruticosa	Paeoniaceae	Moutan peony, mǔ dān pí 牡丹皮	Root bark	 Depressed SP-enhanced pelvic afferent nerve activity, bladder NF-kB/ ICAM-1 expression, leukocvte infiltra- 		sion of mucosal P2X2, P2X3, M2 and M3-mAChR	
	Cinnamomum verum	Lauraceae	Cinnamon, guì pí 桂 皮	Dried bark	tion, and ROS amount, and alliveated bladder hyperactivity		protein, as well as detrusor M2 and M3-mAChR	
	Aconitum carmichaelii Ranunculaceae	Ranunculaceae	Chinese aconite, Carmichael's monks- hood, fù 道附于	Dried root			protein; prevention of TRPV1 and P2X3 receptor overexpres- sion 5. Inhibition of SP/ neurokinin-1 receptor and NF-kB/ICAM-1	
Fangjihuangqi Tang (防力己黄	Stephania tetrandra	Menispermaceae	Stephania-root, fáng iǐ 防力己,	Roots	Relieved symptoms of lower urinary tract dysfunction	BPH rat model	signaling pathway Regulation of smooth muscles in the blad-	[31]
芪(<u>約</u>)	Astragalus mem- branaceus	Leguminosae	Milkvetch or huáng qí 黄芪	Roots	×		der and urethra	
	Atractylodes macro- cephala	Asteraceae	bái zhú 白术	Roots				
	Glycyrrhiza uralensis	Leguminosae	Chinese liquorice, gān cǎo 甘草	Roots				

Formulation	Plant/herbal drug	Family	Common name	Part used	Effect	Study object(s)	Therapeutic target(s)/ mechanisms	References
Ji-Sheng- Shen-Qi-Wan (济生肾气丸); Gosha-jinki- gan	Ba-Wei-Di-Huang-Wan Achyranthes japonica Amaranthaceae	r Amaranthaceae	Oriental chaff flower or Japanese chaff flower, niú xī 牛膝	Root	 Enhanced threshold pressure, voiding interval, micturition volume, and bladder capacity Increased intercontractile intervals and decreased contraction 	 AA induced bladder overactivity in female SD rats AA induced OAB in female rats 	 Inhibition of resin- iferatoxin (RTX)-sensi- tive afferent neurons Possible effects on the afferent 	1. [172] 2. [112] 3. [62] 4. [161]
)	Plantago asiatica	Plantaginaceae	Chinese plantain, Asiatic plantain, chễ qián ž 年前子	Dried ripe seed	amplitudes; decreased dopamine and serotonin levels in plasma 3. Prevented overexpression of tachy- kinins and TRPV1 and P2X3 receptors in bladder urothelium 4. Reduced both episodes of nocturia and the IPSS		and efferent micturi- tion reflex and central effects on micturition mechanisms 3. Reduced expres- sion of transmitter proteins and sensory receptors with- out damaging nerve fibers 4. NA	
Modified Ojayeonjong- hwan (Wuzi	Cornus officinalis	Cornaceae	Asiatic dogwood, Japanese cornel, shān zhū yú 山茱萸	Dried sarco- carp	Similar pharmacologic effects to solif- enacin in controlling DO caused by BOO	Partial urethral obstruction-induced DO rat model	Anti-inflammatory effect and antioxidant effects, enhancement	[15]
Yanzong wan)	Lycium chinense	Solanaceae	Goji Berry, Chinese Wolfberry, gǒu qǐ 約元	Fruit			of the NO pathway	
	Rubus coreanus	Rosaceae	Korean blackberry, or Korean bramble, fù pén zǐ 覆盆子	Fruit				
	Cuscuta chinensis	Convolvulaceae	Chinese Dodder, tù sī zǐ 菟丝子	Dry seed				
	Schisandra chinensis	Schisandraceae	magnolia-vine, magnolia berry or five-flavor-fruit, wǔ wèi zi 五味子	Fruit				

Formulation Plant/herbal drug Sang Piao Xiao Mantidis Ootheca San (Mantis Formula, 柔螺 Polygala tenuifolia 增育) Willd Acorus gramineus	al drug	Family	Common name	Part used		Ctdu abiact(c)	Therapeutic	References
Yao Xiao Iantis Ila, 淞 蜖					Effect	stuay object(s)	target(s)/ mechanisms	
www.ell 默	otheca	Mantidae	Mantis Egg Capsule, Mantis Egg Case	Not a plant, egg chamber	1. Co-treatment with BZYQT and SPXS significantly reduced	1. 21 OAB patients 2. 128 patients	NA	1. [95] 2. [98]
Acorus gran	nuifolia	Polygalaceae	yuǎn zhì 远志	Root	the frequency of voiding, urgency and urge incontinence as well as improved the voiding volume	with OAB after meno- pause		
	mineus	Acoraceae	Grassy-leaved sweet flag, shí chāng pú 石 菖蒲	Root	and QOL 2. Co-treatment with solifenacin improved TCM symptom scores, the scores of urination. nocturnal			
Fossilia Ossis Mastodi	is Mastodi	ΥZ	Dragon's Bone, lóng g ǔ 沈骨	Not a plant, The fossilized bone or verte- brae	urination, urgency of urination and urgency incontinence, compared to treatment with solifenacin alone. It improved bladder compliance, maxi-			
Panax ginseng	bua	Araliaceae	Ginseng, rén shēn 人參	Root	bladder capacity, the initial urine volume (VFD), and also lowered NGF			
Poria cocos (Schw.) Wolf	(Schw.)	Polyporaceae	Poria Mushroom with Hostwood, fú shén 茯神	Sclerotium	and NGF/Cr level to a greater extent than using solifenacin alone			
Angelica sinensis	rensis	Apiaceae	Chinese Angelica Root, dāng guī 当 归	Root				
Carapax Testudinis et Plastrum	studinis et	Emydidae	Tortoise Carapace and Plastron	Not a plant, carapace and plastron of Chinemys reevesii (Gray)				
Suo-Quan- Alpinia oxyphylla Miq Wan (錧泉丸)	phylla Miq	Zingiberaceae	Sharp-leaf galangal, yì zhì rén 益智仁	Fruit	nc-	1. BOO rats model 2. Aging rats	1. Decrease of TRPV1 expression	1. [85] 2. [160]
Dioscorea opposita	pposita	Dioscoreaceae	Chinese yam, shān yào 山站	Tuber or root	r stability ontrol, storage	3. Diabetic mice	2. Increase in the sen- sitivity and expression	3. [151]
Lindera strychnifolia	chnifolia	Lauraceae	Uyaku, wũ yào 乌药	Root	and contraction ability 3. Enhanced urodynamic urination, attenuated thickened bladder wall, decreased DSM strips contraction response for stimuli		or porton 3. Mediation of the expression levels of myosin Va and SLC1 7A9	

Formulation	Plant/herbal drug	Family	Common name	Part used	Effect	Study object(s)	Therapeutic target(s)/ mechanisms	References
Wenglitong capsule (翁沥 通胶囊)	Coix lachryma-jobi	Poaceae	Job's tears, adlay or adlay millet, yì yǐ rén 善苡仁	Seed	Improved OABSS, voiding fre- quency, average voided volume and urgency incontinence;	182 female OAB patients (A prospec- tive, randomized,	NA	[159]
	Fritillaria thunbergi Bulbus	Liliaceae	Chekiang Fritillary Bulb, zhè bèi mǔ 浙 贝母	Bulb	slower onset and weaker efficacy but lower incidence of side effects. than tolterodine. Cotreatment of WLT and tolterodine was more effective	single-blind multi- center trial)		
	Clematis armandii	Ranunculaceae	Armand Clematis Stem, chuān mù tōng 川大通	Dried lianoid stem	than tolterodine alone in ameliorat- ing OAB symptoms			
	Gardenia jasminoides	Rubiaceae	Cape jasmine, zhī žǐ 栀子	Flower				
	Lonicera japonica	Caprifoliaceae	Golden-and-silver honeysuckle, jīn yín huā 金银花	Flower bud				
	Inula japonica	Asteraceae	Japanese Inula Flower, xuán fù huā 旋覆花	Flower				
	Lycopi Herba	Lamiaceae	Hirsute Shiny Bugleweed Herb, zé Ián <u>泽兰</u>	Whole plant				
	Mineralium Viridi- anum	(not a plant)	Verdigris, tóng lû 铜战	NA				
	Glycyrrhiza uralensis	Leguminosae	Chinese liquorice, gān cǎo 甘草	Roots				
	Astragalus mem- branaceus	Leguminosae	Milkvetch or huáng qí 黄芪	Roots				
	Rheum officinale	Polygonaceae	Chinese rhubarb or dà huána 大黄	Roots				

Formulation	Plant/herbal drug	Family	Common name	Part used	Effect	Study object(s)	Therapeutic	References
							target(s)/ mechanisms	
Non-TCM formulations	nulations							
Choreito (CRT)	Aluminum sili-cate hydrate with silicon dioxide	(Not a plant)	NA	AN	Attenuated DO	DO induced by intra- vesical AA instillation in rats	Remission of urothe- lial damage and regu- lation of excess blood	[146]
	Alisma orientale	Alismataceae	Asian water plantain, zé xiè	Rhizome			TIOW	
	Polyporus umbellatus	Polyporaceae	lumpy bracket, umbrella polypore	Sclerotium				
	Poria cocos	Polyporaceae	Hoelen, China root, fú líng 茯苓	Sclerotium				
	Donkey glue	(Not a plant)	NA	NA				
Eviprostat	Equisetum arvense	Equisetaceae	Field horsetail or common horsetail	Ethanol extract	 Relieved obstructive symptoms of BPH; improved prostatic volume, 	1. 22 patients with symptomatic	1. NA 2. NA	1. [64] 2. [135]
	Pulsatilla pratensis	Ranunculaceae	Pasque Flower	Ethanol extract	urinary flow rates and prostatic inflammation	BPH 2. 100 patients	3. Antioxidant effect 4. Antioxidant	3. [104] 4. [103] 5. [77]
	Populus tremula	Salicaceae	Aspen, quaking aspen	Ethanol extract	 Intiproved it so, QUE score, Qinax and Qave Decreased the urinary oxidative 	with Brin 3. A rabbit model of Partial BOO and 9	tory properties 5. Antioxidant	6. [110]
	Chimaphila umbellata	Ericaceae	Umbellate winter- green	Ethanol extract	stress marker 8-OHDG in a PBOO rab- bit model; lowered urinary 8-OHdG	BPH/LUTS patients 4. A rat model	and anti-inflamma- tory effects	
	Triticum aestivum	Poaceae	Common wheat	Germ oil	revels, reduced income and COL score in a clinical trial 4. Suppressed the increase of oxida- tive-stress markers, and pro-inflam- matory cyrokine levels in bladder; reversed the decrease in the inter-	oi aureroscieriosis- induced chronic bladder ischemia 5. A rat model of bladder overdis- tension and empty-	o. Antu-Initaminatory effects	
					micturition interval 5. Prevented the reduction in BBF and increases in bladder weight, matory strokines, and myeloperoxi-	ing (OE) 6. Rats with CYP induced cystitis		
					uase acumly 6. Improved DO, down-regulated the expression of bladder pharmaco- logical receptors and up-regulated urinary cytokine levels			
Granu Fink femina	Cucurbita pepo Rhus aromatica Humulus lupulus	Cucurbitaceae Anacardiaceae Cannabaceae	Uromedic pumpkin Fragrant sumac Common hop	Seed oil Bark extract Cone extract	Improved all measured aspects of OAB-related QOL after 1 week, with further improvement at 6 and 12 week	117 female (age: 21–78) with OAB	NA	[49]

Table 3 (continued)

Formulation	Formulation Plant/herbal drug Family	Family	Common name	Part used	Effect	Study object(s)	Therapeutic target(s)/ mechanisms	References
Kubiker	Cucurbita maxima	Cucurbitaceae	Winter squash	Fruit	Lowered daily micturitions, nocturia and episodes of urge incontinence,		NA	[148]
	Capsicum annuum Polygonum capsi- catum	bolanaceae Polygonaceae	Chill Pepper Fruit Knotweed, knotgrass Root and rhi- zome	Fruit Root and rhi- zome	improved PPIUS, OAB-q SF and PGI-I, in a greater level than Solifenacin Succinate	65 years; range 40–75) with symp- toms of OAB		
	Vitamins (C and D)	(Not a plant)	NA	NA				
	Amino acid L-Glutam- (Not a plant) mina	(Not a plant)	NA	ΝA				
Urox	Crataeva nurvala Equisetum arvense	Capparaceae Equisetaceae	Three leaved caper Horsetail	Stem bark Stem	Reduced urinary day frequency, episodes of nocturia, symptoms	150 participants (Phase-2, parallel	NA	[128]
	Lindera aggregata	Lauraceae	Spicebush, wū yào 乌药	Root	of urgency, total incontinence; double-blinded, improved quality of life, with minimal randomized clinical side-effects	double-blinded, randomized clinical study)		
NA not available								

Table 3 (continued)

fashion, and lowered the tone of ileum, uterus, and urinary bladder in rats. It also relaxed the phenylephrineprecontracted pulmonary artery and the acetylcholineprecontracted trachea [3].

Artemisia vulgaris

Artemisia vulgaris is widely distributed across natural habitats gloablly, spanning Asia, Europe, North and South America, as well as Africa [38]. It has been employed as a culinary spice in the food industry in different regions worldwide. For many centuries, A. Vulgaris has been utilized in traditional Chinese, Hindu, and European medicine to regulate the gastrointestinal system function and address a range of gynecological diseases [38]. In traditional system of medicine, this herb is considered a beneficial therapeutic agent in alleviating smooth muscle spasms [68]. In a recent research, it was found that A. Vulgaris extract inhibited carbacholinduced urinary bladder contractions via dual, anticholinergic and Ca²⁺ antagonist mechanisms, by blocking muscarinic receptors and influx of extracellular calcium [78]. This indicates its potential for treatment of bladder overactivity.

Aspalathus linaeris

Aspalathus linearis, commonly know as Rooibos (meaning "red bush") is a leguminous shrub indigenous to the Cape Floristic Region of South Africa [7]. The species complex composes of several different growth forms, and among them the Red type has been cultivated for producing rooibos herbal tea. In the last decades, A. linaeris has become very popular for its antioxidant and medicinal attributes [122]. In traditional medicines, A. linaeris is generally accepted as a helpful therapeutic in relieving smooth muscle spasms [68]. In a study with rabbit urinary bladder strips, A. linaeris extract relaxed the bladder and inhibited carbachol-induced urinary bladder contractions via a dominant opening of ATP-sensitive potassium-channels and a weak blockade of calcium channels [78]. This reveals its medicinal usefulness in hyperactive bladder disorders.

Astragalus membranaceus (Huangqi)

Astragalus membranaceus, also called huáng qí (黄芪), it is an herb widely used in TCM and diet, and it has been widely studied in western medicine for various disease treatment. Astragalus polysaccharide (APS) is a type of water-soluble heteropolysaccharide deprived from the stems or dried roots of Huangqi [174]. Astragaloside IV (AS-IV), a small molecular saponin, is another major component from the aqueous extract of Astragalus membranaceus [170]. An in vivo study reported that both APS and AS-IV ameliorated urinary frequency on a CYP-induced OAB female mice model via modulation of urothelial wound healing, possibly via the increased expression of tight junction protein ZO-2 [32].

Bletilla striata

Bletilla striata is distributed widely in eastern Asian countries, including China, Japan, North Korea, and Myanmar. As widely used in TCM for thousands of years, its functions of hemostasis, detumescence, and improving one's health have been recorded in Chinese Pharmacopeia (2015) [69]. Besides having been employed to treat hemoptysis, traumatic bleeding, chapped skin, swelling, and ulcer bleeding [157], it has also been used in TCM empirically to treat interstitial cystitis (IC). Study on zymosan-induced cystitis in female rats [97] showed that treatment of B. striata extract solution decreased abdominal withdrawal reflex (AWR) scores and amplitude of bladder detrusor electromyogram (EMG). Furthermore, it demonstrated notable improvements in OAB by effectively prolonging the micturition interval and enhancing urine storage capacity. These results implied the possible efficacy of B. striata on treating OAB. However, more research on OAB models and patients is required for further validation.

Bridelia ferruginea

This tropical plant is native to Africa and has been utilized in African traditional medicine to treat intestinal and bladder ailments. Ethanolic extract of *B. ferruginea* leaves inhibited KCl-induced contractile response in rat urinary bladder smooth muscle. This effect might be ascribed to the blockade of purinergic neurotransmission [116]. It can be speculated that *B. ferruginea* leaf exact could be useful in bladder overactivity although further research is required to better evaluate its potential therapeutic application.

Bryophyllum pinnatum

Bryophyllum pinnatum is a succulent perennial plant originating in Madagascar, whose leaf press juice was shown to reduce the electrical- or carbachol-induced contractile response in porcine DSM [129]. The flavo-noid fraction of this plant lowered the porcine detrusor contractility in dose- and time-dependent fashion [48]. In addition, results from a clinical trial with twenty post-menopausal women demonstrated that the leaf extract improved OAB symptoms and reduced micturition frequency after 8-week treatment [18].

Camellia sinensis (Green tea)

Green tea is a widely consumed healthy beverage around the world, known for its potent anti-inflammatory/ antioxidant properties. Previous studies have identified these beneficial properties and attributed them to the presence of polyphenols in green tea. As the predominant catechin in green tea, epigallocatechin gallate (EGCG), is a well-established polyphenol flavonoid with renowned antioxidant activities. It was reported that EGCG restored ovariectomy (OVX)-induced bladder dysfunction dosedependently through antioxidant, anti-fibrosis and anti-apoptosis effects on a surgical menopause-induced OAB rat model [72]. In addition, studies have revealed that EGCG can enhance bladder storage function and provide protection against interstitial fibrosis induced by Metabolic syndrome (MetS) and OVX in rats, potentially through the mitochondria and endoplasmic reticulum (ER) apoptosis pathways [89].

Cananga odorata

Ylang ylang essential oil is extracted from *Cananga odorata*, a medicinal plant grows in the north-east of Brazil. It possesses myorelaxant and antispasmodic properties, and it is used to relieve intestinal spasms as a smooth muscle relaxant [100]. In vivo and in vitro studies showed that ylang ylang essential oil inhibited urinary bladder contractile response induced by EFS and various agonists on rat and rabbit urinary bladders. The relaxing effect on bladders is thought to be mediated by c-AMP pathway [79].

Cannabis sativa

The plant Cannabis sativa, originated from Central Asia, has been used medicinally and recreationally, also as a source of textile fiber for thousands of years. It has been evaluated for its protective effect against LUTS and OAB caused by multiple sclerosis (MS). Clinical studies consistently revealed that standardized extracts derived from Cannabis sativa, such as Sativex, containing delta-9 tetrahydrocannabinol (THC) and cannabidiol (CBD), have been effective in reducing incontinence episodes in individuals with MS [24, 46, 149]. Later, a multicenter double-blind randomized clinical trial reported that Sativex reduced the number of nocturia episodes, voids per day and daytime voids, and improved Patient's Global Impression of Change (PGIC) in patients with OAB due to MS [76]. It was found that extract enriched with cannabidiol inhibited cholinergic-mediated urinary bladder smooth muscle contraction in rats and human bladders. This effect is modulated by TRPV1 in rats but not in human. The inhibition was not observed in bladder contractions induced by potassium chloride (KCl), electrical field stimulation (EFS), or α , β -methylene adenosine triphosphate (α , β -MeATP) [26].

Capsicum annuum (Chili pepper)

Capsicum annuum fruit, usually termed as chili pepper, has been broadly used as food vegetables, natural colorants and flavoring ingredients, as well as a crude drug in many traditional medicine systems since ancient times [56]. Capsaicin is an active ingredient originated from chili peppers, found in the fleshy part of the pepper, rather than the seeds. Intravesical instillation of capsaicin can induce desensitization of TRPV1 receptors on afferent nerves, leading to a reduction in neural firing, and inhibition of the micturition reflex. As a TRPV1 channel agonist, capsaicin attaches to and activate the vanilloid receptors, leading to calcium entry through the neuronal membrane, and then resulting in desensitization of the nerve, hence, analgesia. Also, binding of the receptor causes a decrease in substance P, a major pain neurotransmitter [55]. But capsaicin often causes local irritation and edema. Attempts to translate these desensitization activity have been used to the bladder control. In a meta-analysis comprising eight open-label and two placebo-controlled clinical trials involving 200 patients with lower urinary tract disorders, intravesical capsaicin treatment for neurogenic hyperreflexic bladder demonstrated clinical or urodynamic symptom improvement in 84.3% of the patients. However, side effects appear during or immediately after instillation [36]. Application of capsaicin in overactive bladder is very much limited.

Citrus depressa

Citrus depressa (shekwasha), is a kind of citrus fruit produced in southern part of Japan. A study by Ito et al. discovered that nobiletin, a polymethoxy flavonoid present in shekwasha abundantly, significantly improved hyperactive urodynamic symptoms in CYP-induced cystitis rats by decreasing micturition frequency. The beneficial effect may be partly attributed to the potency of raising intracellular cAMP level in the bladder smooth muscles [67].

Cucurbita pepo (Pumpkin)

Pumpkin seed oil obtained from *Cucurbita pepo* presents a strong antioxidant activity and valuable nutritional benefits. It is useful for treating a range of diseases, such as benign prostatic hyperplasia (BPH), urinary disorders, hypertension, hyperlipidemia, diabetes, and cancer [115]. In an in vivo urodynamics study on rabbits, it was reported that a preparation of pumpkin seed oil reduced bladder pressure, improved bladder compliance, and reduced urethral pressure in rabbits [173]. In a study involving 45 patients with symptoms of OAB, pumpkin seed oil was investigated and found to significantly decrease the Overactive Bladder Symptom Score (OABSS) without any observed adverse reactions over a 12-week treatment period [113]. In a recent single-blind randomized clinical trial involving 73 subjects with BPH aged \geq 50 years, pumpkin seed oil decreased International Prostate Symptom Scores (IPSS) and improved QOL in patients, with BPH symptoms alleviated and no side effects [169].

Cyclotrichium niveum

It is a Turkish flora widely used as tea. The essential oil of *C. niveum* relaxed of carbachol precontracted rabbit bladder strips, which showed the antispasmodic activity of *C. niveum*. The essential oil also exhibited radical scavenging effects [29]. Results showed its possible effects on reducing OAB symptoms, however, further studies must be undertaken to verify this speculation.

Euphorbia resinifera (Resin spurge)

A cactus-like plant commonly found in Morocco, Euphorbia resinifera contains the naturally occurring constitutent resiniferatoxin (RTX), which is a potent functional analog of capsaicin and is a potent TRPV1 agonist. By selectively binding to the TRPV1 receptor, intravesical RTX effectively obstructs the afferent nerves responsible for transmitting pain sensations to the brain. A meta-analysis of seven trials involving 355 patients diagnosed with either interstitial cystitis (IC) or DO reported that RTX resulted in an increase in maximum cystometric capacity (MCC) in patients with DO and provided relief from bladder pain in patients with either IC or DO. Nevertheless, no significant improvement in frequency, nocturia, incontinence or first detrusor contraction (FDC) was observed [52]. On the other hand, other study has presented an opposite result of higer pain sensation, lower bladder capacity, increased urinary frequency and nociceptive behaviors (such as licking and freezing) after instillation of RTX into rat bladders [126]. RTX is rarely used clinically due to its inconsistency in efficacy, difficulties in delivery and acute pain.

Galium aparine

It is found in North America, and it's an annual herbaceous plant that grows on roadsides, pastures and uncultivated places. Due to presence of hooks, this plant can't be consumed raw and is usually used in teas. It has been employed in cystitis traditionally although it hasn't been demonstrated pharmacologically [25]. Its possible efficacy of treatment OAB might be worth exploring with scientific studies.

Ganoderma lucidum

Medicinal benefits of the fungi *Ganoderma lucidum* has been widely recognized for thousands of years in East Asia (mainly China, Japan and Korea). Its fruiting body

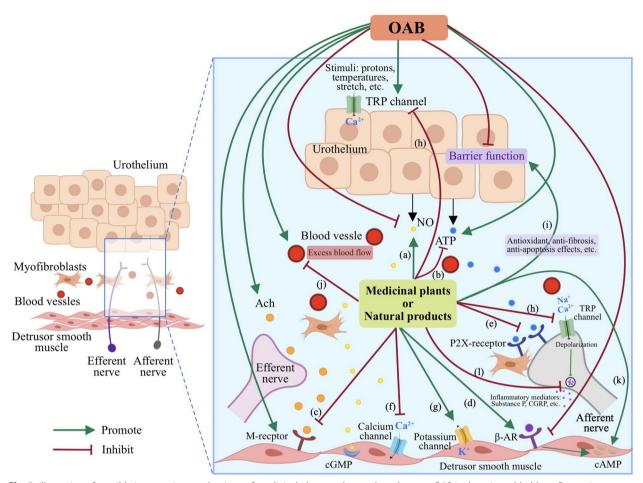


Fig. 2 Illustration of possible intervention mechanisms of medicinal plants and natural products on OAB in the urinary bladder. **a** Promotion of the NO synthesis and release. **b** Reduction of the ATP synthesis and release. **c** Inhibition of the expression of the M receptors. **d** Up-regulation of the expression of the adrenergic receptors. **e** Down-regulation of the expression of P2X receptors. **f** Inhibition of transmembrane Ca^{2+} influx and stimulation of Ca^{2+} release from intracellular stores. **g** Activation of K⁺ channels. **h** Inhibition of TRP channels. **i** Improvement in the barrier function of urothelium. **j** Regulation of excess blood flow. **k** Increase in intracellular cAMP in the bladder smooth muscles. **I** Inhibition of the release of inflammatory mediators, such as Substance P, CGRP etc.

is called "Reishi" in Japan and "líng zhī (灵芝)" in China. Traditionally, it is known as "longevity-promotingtonic" and has been used in China in the Qi replenishment, mind relaxation, as well as easing the cough and asthma [5]. And in the modern medicine systems, it has been applied to cure different ailments such as hepatitis, hypertension, hypercholesterolemia, diabetes and various cancers [127]. In a randomized, double-blind, placebocontrolled and dose-ranging clinical study on 50 male volunteers (\geq 50 years old), the extract of *Ganoderma lucidum* demonstrated an improvement in IPSS among men with LUTS with no major adverse effects reported [114]. Through an in vivo rabbit model of ischemia/reperfusion (I/R), it was observed that *Ganoderma lucidum* detrimental impact of I/R-induced oxidative stress on bladder compliance and contractile responses [90].

Glycine max (Soybean)

Glycine max is a species of legume native to East Asia, also termed as the soybean or soya bean [152]. On isolated strips of rabbit detrusor, genistein, a major dietary phytoestrogen from soybean exhibiting tyrosine kinase inhibitory activity, were shown to induce relaxation in detrusor muscle contracted by the muscarinic receptor agonist bethanechol (BE) and the purinergic P2X receptor agonist α , β-methylene ATP (α , β-MeATP). Genistein exhibited a selective reduction in peak contractions induced by α , β-MeATP and steady-state contractions induced by BE, possibly through inhibition of voltage operated Ca²⁺ channels (VOCCs) [120]. A cross-sectional study involving a substantial sample of 2000 elderly

Chinese men has shown that dietary intake of soy isoflavones was linked to a lower risk of LUTS [155]. Later in another study, two soy isoflavones genistein and daidzein were reported to dose-dependently decrease detrusor contractions induced by EFS probably via activation of large and small conductance $K^+(Ca)$ channels [147].

Hippophae rhamnoides (Searberry)

Seaberry or sea buckthorn obtained from Hippophae rhamnoides, which grows in Northern Europe, Western Asia, China and Canada, has shown inhibitory effect on carbachol induced contractions in rat bladder strips and on TGF-\beta-induced constrictions in human bladder smooth muscle cells. Triterpenoids and flavonoid glycosides in seaberry which include 3-O-coumaroyl 2,23-dihydroxy oleanolic acid, ursolic acid, uvaol, pomolic acid, oleanolic aldehyde and isorhamnetin 7-O-rhamnoside, might contribute to this protective activity. Among them, ursolic acid $(1-100 \ \mu\text{M})$ and isorhamnetin 7-O-rhamunoside (10 µM) remarkably inhibited carbacol-induced bladder constraction [132]. In a clinical trial of seaberry extract supplementation in Japanese men and women with mild urinary dysfunction, several emotional parameters associated with urinary dysfunction were improved, suggesting that it may be beneficial for relieving moderate urinary symptoms [140].

Hypericum perforatum

Hypericum perforatum is a herbaceous perennial plant originating in Asia and Europe, and it has been introduced into the United States [16]. St John's wort (SJW), obtained from the leaves and flowering tops of *H. perforatum*, is a well-known successful herbal antidepressant. The investigation on its effect on bladder contractions showed that it inhibited EFS-contractile response in isolated rat bladder smooth muscle strips. Opioid receptors might be involved in inhibitory activity on excitatory transmission of SJW [27].

Perilla frutescens

Perilla frutescens is an aromatic plant exhibits a wide distribution in East Asian countries, such as China, Japan, Korea, and Vietnam. It has been cultivated as an edible cropand used in TCM since ancient times [58]. Perilla leaves have served in preparation of vegetable curries, chutneys and pickles. Perilla has also been applied in medical and pharmacological terms, for its anti-oxidant, anti-inflammatory and anti-allergy activities. An in vivo study [84] showed that 2-week perilla extract treatment notably enhanced the micturition interval in female spontaneously hypertensive rats (SHRs) without significantly affecting maximal pressure, suggesting that perilla improves frequent urination, without suppressing contraction of the detrusor muscle. In comparison to the control group, the perilla group displayed a reduction in expression of nerve growth factor (NGF), tumor necrosis factor- α (TNF- α), interleukin-1 β (IL-1 β) and TRPV1, as well as an increased level of uroplakin 3A (UPK3A). Thin or defective urothelium was detected in the control group, while the perilla group displayed nearly complete preservation of the urothelial integrity. Additionally, being the main components of perilla extract, perillaldehyde and perillic acid, inhibited the induction of NGF and TNF- α by IL-1 β in vitro [84]. These results imply effects of perilla on OAB is likely be modulated, at least partly, by improvement of the urothelial presence and by the anti-inflammatory activities of perilla.

Peucedanum japonicum

The root of *Peucedanum japonicum* is traditionally used to treat inflammatory diseases in southern parts of Japan. Preclinical studies showed that extract from *Peucedanum japonicum* inhibited agonist-induced rabbit bladder contractile response and improved urodynamic symptoms in hyperactive rat bladders with a reduction of micturition frequency, while its active ingredient, isosamidin, demonstrated the ability to reduce or mitigate phenylephrineactivated contractions in isolated human prostate tissue strips [65, 139]. On the other hand, clinical effects of the extract were investigated in male patients with LUTS. It improved urodynamic parameters and subjective symptom scores without reported adverse drug reactions [74]. These investigations suggest its possible therapeutic application in OAB treatment.

Potentilla chinensis

Potentilla chinensis is a perennial herb can be found extensively across Korea, Japan and China. In Korea, it has been traditionally utilized as a medicinal remedy to treat inflammation, myalgia, scabies, and dysentery [53, 143]. Wróbel et al. found that the aqueous extract of *P*. chinensis alleviated retinyl acetate (RA)-induced DO in rats, and the mechanisms may involve the extract's ability to inhibit the release of transmitters from both afferent and efferent fibers that innervate the urinary bladder, and its influence on the exocytotic process depending on SNARE (soluble N-ethylmaleimide-sensitive-factor attachment protein receptor) protein activity [156]. More recently, aqueous extract of P. chinensis (PCE) was found to attenuate DO in rats suffering from cyclophosphamide (CYP)-induced hemorrhagic cystitis. Considering PCE contains an abundance of antioxidants, the protective activities of PCE appear to be related to preventing oxidative stress-dependent dysfunction of the urinary bladder [73].

Puerariae lobatae (Gegen)

The Chinese herb Gegen (gé gēn 葛根) is the dried root of Puerariae lobatae (wild), and has been traditionally employed to treat a wide range of symptoms including diarrhea, acute dysentery, deafness and cardiovascular diseases. In an ex vivo experiment on isolated rat bladder strips, Gegen water extract caused relaxation of detrusor muscle in urothelium-independent fashion, and it acted synergistically with the water extract of Salviae Miltiorrhizae Radix (Danshen) [92]. Later, an in vivo study [175] showed that water extract of Gegen reduced carbachol-induced tonic contractions in male spontaneously hypertensive rats (SHR) but did not alter the amplitude of phasic contractions. Combination of Gegen and darifenacin exhibited synergetic effect on inhibition of electric field stimulation (EFS)-induced contractions. Gegen improved DO through neurogenic and anti-muscarinic action, more specifically, on M₃ receptor.

Rhois aromatica

Rhois aromatica is originated from Northern America. Its extract was shown to inhibit carbachol and KClinduced contractile response in rat and human bladders. This reduction of contractile response involved direct antagonistic effect on muscarinic receptors and receptorindependent mechanisms [21].

Salvia cinnabarina

It is an American species of the genus of *Salvia*, which is used in folk medicine for its various bioactivities. It has been shown that a secoisopimarane diterpenoid from *Salvia cinnabarina*, 3, 4-secoisopimar-4(18), 7, 15-triene-3-oic acid significantly inhibited EFS-contratile response in isolated rat urinary bladder in a dose-dependent manner, with a mechanism related to, at least partly, NO production [28].

Serenoa repens (Saw palmetto)

Serenoa repens, commonly accepted as saw palmetto, is a small, low-growing, dwarf-palm tree endemic to the south eastern America and West Indies [4]. Traditionally, the berries were used as a staple food and medicine. It has been used to treat diarrhoea and stomach ache, and served as a diuretic and sexual tonic [154]. Several clinical studies showed that administration of saw palmetto (*Serenoa repens*) extract improved the IPSS in patients with LUTS and alleviated urodynamic symptoms including urination frequency and nocturia [41, 51, 74]. In a clinical research encompassed 591 patients with inflammation associated chronic benign prostate conditions, saw palmetto extract (SPE) mitigated bladder voiding, LUTS as well as erectile function, and improved IPSS and National Institute of Health-Chronic Prostatitis Symptom Index (NIH-CPSI) [51]. Another study on 20 male patients (\geq 50 years old) with untreated LUTS and no serious complications showed that 4-week SPE administration improved IPSS-QOL score, nocturia, and OABSS-2 [74]. The efficacy and safety of SPE (12-week treatment) were studied in 76 adult women with urinary symptoms and the results showed SPE significantly alleviated daytime frequency and nocturia with high safety [162]. In line with this, preclinical study on obese male Wistar rats showed SPE improved smooth muscle fiber structure and reduced cell proliferation in the bladder, indicating its potential beneficial effects on LUTS [41]. Several mechanisms of action have been proposed for SPE, which include antiinflammatory/anti-oedematous effect, anti-androgenic effect, prolactin signal mediation, and anti-proliferative action via inhibiting growth factors [50].

Silybum marianum

Silybum marianum, known as milk thistle, is indigenous to Northern Africa, Southern Europe, Southern Russia and Anatolia and also distributed in South Australia, North and South America [102]. For thousands of years, it has been used as a remedy for a range of liver dysfunctions and gallbladder disorders [19]. Silymarin, a mixture of flavonolignans obtained from S. marianum, is the active component of this herb. It includes mainly silybin A, silybin B, isosilybin A, isosilybin B and other flavonolignants such as silychristin, neosilyhermin, silyhermin and silydianin, which are predominantly found in the fruits and seeds of the plant compared to other parts [75]. It was shown to reduce cyclophosphamide-induced enhanced contractile response in CYP-induced cystitis rat model, suggesting its possible application in treating bladder overactivity in cystitis. This action may be associated with its antioxidant and anti-inflammatory activities [**40**].

Solanum lycopersicum (Saladette tomato)

Saladette tomato, scientifically referred to as *Solanum lycopersicum*, holds significant importance as one of the key vegetable plants globally. It orginated in western South America, with its domestication considered to have taken place in Central America [83]. In an in vivo study on high-carbohydrate diet induced obese Wistar rats (male), lipidic extract of saladette tomato reduced hyperplasia and contractility, improved fiber structure of smooth muscle and decreased cell proliferation in the bladder, revealing its potential protective effects on LUTS and OAB [41].

Solidaginis virgaurea

It is native to middle Europe, and it is the most frequently used plant for extraction to produce preparations in phytotherapy to treat bladder dysfunction including the OAB syndrome. Extract from the *Solidaginis virgaurea* showed inhibitory action on carbachol and KCI-induced contractile response in rat and human bladders, suggesting its possible efficacy on treating OAB. Additionally, direct antagonistic effect on muscarinic receptors and receptorindependent mechanisms of *Solidaginis virgaurea* are related to the reduced contractility [21].

Uncariae Ramulus Cum Uncis

Uncariae Ramulus Cum Uncis (Gambir Plant or gou téng 钩藤 in Chinese) is a herbal medicine that has enjoyed broad usage in China and Japan for thousands of years. It mainly grows in tropical regions, such as Southeast Asia, Southeast America and Africa [171]. Rhynchophylline, as the main active component of Uncariae Ramulus Cum Uncis, has been discovered to inhibit the constriction of isolated rat urinary bladder strips ex vivo, and improved urodynamic parameters in rats in vivo, through activating calcium-activated potassium channels and blocking L-type calcium channels [70, 71]. Rhynchophylline inhibited the intracellular-calcium-induced contractions of rat bladder strips at a low concentration (10 µmol/L), whereas it inhibited both intracellular- and extracellular-calcium-induced contractions at a high concentration (20 µmol/L) [70]. Based on these findings, it can be inferred that Rhynchophyllineplays has the potential to serve as an alternative therapeutic agent for OAB treatment.

Vaccinium corymbosum (Blueberry)

Blueberries (*Vaccinium corymbosum*) have a rich historical background of being utilized both as a food source and for medicinal purposes in Europe and North America. Nowadays they are widely consumed as a health food worldwide. They are commonly considered as one of the most abundant sources of antioxidant phytonutrients among the fresh fruits and vegetables that have been researched [134]. A study by Miyazaki et al. reported that blueberries successfully averted the onset of bladder dysfunction resulting from BOO in rats via antioxidative effects and inhibiting bladder remodeling, and that these two effects might act synergistically to exert a preventive activity [108].

Vanilla planifolia

It is a precious orchid originating in Mexico and Central America, and has been cultivated in various tropical regions worldwide for production of natural vanilla flavor [22]. The scent of vanilla has been applied to treat sleep disorders thanks to its relaxing effect. It has been reported that vanilla oil decreased serum catecholamine (adrenaline, noradrenaline and dopamine) levels, increased intervals between bladder contractions, decreased urination frequency in rats in a sleep-like state induced by light urethane anesthesia, indicating that it may reduce nocturia by reducing sympathetic activity [138].

Vitis vinifera (Grape)

Vitis vinifera is a climbing vine cultivated worldwide, and the largest fruit crop in the world [131]. It has served as a nutritional supplement or food colouring additive in the food industry [42]. Thanks to its antibacterial activity, V. vinifera has been proposed as an alternative to chemical preservatives [118]. The fruits of *V. vinifera*, namely grapes, have extensive application in the production of juices, wines, and raisins [133]. In the pharmaceutical industry, V. vinifera serves as a valuable source of raw materials renowned for their antioxidative, hepatoprotective, cardioprotective, anticancer, antiviral and antibacterial effects. The potential utilization of V. vinifera or the derived active compounds as environmentally friendly agents with antibacterial or anticancer properties have been also reported [13, 87]. In addition, the production of cosmetics with grape extract is specifically popular worldwide nowadays. Raw materials deprived from V. vinifera have gained significant recognition and widespread use in cosmetics, especailly for their antioxidant, anti-ageing, UVprotection and skin-whitening activities. Furthermore, the safety of V. vinifera has been well-established, further enhancing its appeal for cosmetic applications. [131].

The protective effects of grape suspension and resveratrol against increased contractions and voiding frequency have been confirmed in multiple animal studies [6, 44, 167]. Resveratrol is considered to be the basic active ingredient responsible for the antioxidant properties of grapes [60]. In studies carried out by Francis et al. on H₂O₂-induced oxidative stress in rabbit urinary model, it was observed that whole grape suspension produced a higher reduction of citrate synthase activity in muscle and mucosa compared to resveratrol. Whole grape suspension also showed higher protective effect than resveratrol against choline acetyltransferase activity, which is responsible for the synthesis of Acethylcholine and finally causes bladder smooth muscle contractile response. It was concluded that whole grape suspension were more effective in ameliorating oxidative stress than resveratrol, suggesting combinational benefits of the active components [44, 45]. In addition, resveratrol

was reported to improve overactive bladder via downregulation of the protein expression level of SCF, c-Kit and p-AKT in the bladder of rats with chronic prostatitis (CP), and the combination of resveratrol and solifenacin strengthened the improvement in overactive bladder, indicating potential pharmacological synergy as a theraputic strategy for CP patients [167].

Zea mays (Cornsilk)

Cornsilk is obtained from the female flower of corn (*Zea mays*). Its application in cystitis that involves OAB symptoms has been reported [30, 34]. However, there are no pharmacological or clinical studies that have been carried out regarding this effect. It might be worth exploring.

Natural products are often classified into four groups according to their biosynthetic origins and major structural features: alkaloids, phenylpropanoids, polyketides, and terpenoids[136]. From the herbs mentioned, a number of phytochemicals have been isolated and identified for their pharmacological activity against OAB. Summary and classification of these compounds are shown in Fig. 3.

Herbal formulations for OAB treatment *TCM formulations*

Bu-Zhong-Yi-Qi-Tang Bu-Zhong-Yi-Qi-Tang (BZYQT) is an herbal formula described in the Pi Wei Lun (脾胃论, Treatise on Spleen and Stomach), a medical text dating back to 1249 AD. This formulat primarily targets spleen and stomach deficiencies, which are are considered as the origin of various health disorders. Translated typically as "the decoction for strengthening the center and enhancing qi," the name Bu-Zhong-Yi-Qi-Tang encapsulates the essence of this herbal formula (Kim et al., 2017b). This formula consists of ten herbs, including Radix Astragali (huáng qí 黄芪), Rhizoma Atractylodis (bái zhú 白术), Radix Panacis Ginseng (rén shēn 人参), Radix Angelicae (dāng guī 当归), Radix Bupleuri (chái hú 柴胡), Fructus Zizyphi (dà zǎo 大枣), Aurantii Nobilis Pericarpium (chén pí 陈皮), Radix Glycyrrhizae (gān cǎo 甘草), Rhizoma Cimicifugae (shēng má 升麻), Rhizoma Zingiberis (shēng jiāng 生姜). In a few clinical studies carried out in China, BZYQT showed significant efficacy in treating OAB, both alone [91] and in combination of Sang-Piao-Xiao-San [95] or propiverine [33]. BZYQT is believed to stimulate the flow of Qi, which serves as essential energy for the body to nourish the internal organs and maintain physical activities.

Ba-Wei-Di-Huang-Wan (*Hachi-mi-jio-gan*) Ba-Wei-Di-Huang-Wan (BWDHW), also known as Hachi-mijio-gan in Japanese, is traditionally applied to warm the kidney yang and alleviating frequent urination. It is one of the most frequently used TCM prescription for treating abnormal thirst, polyuria, polydipsia, and urinary frequency with diabetes-like symptoms. The BWDHW regimen was created by the renowned Dr. Zhongjing Zhang (张仲景) over 1800 years ago. This herbal mixture contains eight ingredients, including *Rehmanniae radix* (dì huáng 地黄), *Cornus officinalis* (shān zhū yú 山茱萸), *Dioscoreae rhizoma* (shān yào 山药), *Alismatis rhizoma* (zé xiè 泽泻), *Porica cocos* (fú líng 茯苓), *Moutan radicis cortex* (mǔ dān pí 牡丹皮), *Cinnamomi cortex* (guì pí 桂皮), and heat-processed *Aconiti radix* (fù zǐ 附子). Nowadays, the granules of BWDWH manufactured by modern pharmaceutical companies are widely used by practitioners in Asia.

BWDHW exhibits potential in treatment for bladder overactivity associated with diabetes and metabolic syndrome in rats. In streptozotocin-induced diabetic rats, Tong et al. investigated the effects of BWDHW on the cholinergic function of the bladder and reported that BWDHW lowered the plasma glucose and reversed the hyper-contractility in the bladder. Results from this study indicated that BWDHW inhibits M2 receptors overexpression and attenuats bladder overactivity [144]. Hachi-mi-jio-gan extract (HARNCARE[®], HE), a galenical made from BWDHW, was reported to inhibit acetylcholine-induced contraction of rat bladder strips and exert significant binding activity to muscarinic receptors, 1,4-dihydropyridine (DHP) receptors and purinergic receptors in the bladder [66]. Moreover, the effects of THC-002, an ethanol extraction of BWDHW (HARN-CARE®), were tested on SHRs and it was reported that THC-002 effectively down-regulates the expression of tachykinins and P2X₃ and TRPV1 receptors in the bladder, thus inhibiting adenosine triphosphate (ATP)induced DO [63]. Later on, Lee et al. demonstrated that BWDHW treatment ameliorated CYP-induced ongoing bladder hyperactivity by suppressing protein overexpression of mucosal P2X₂, P2X₃, M₂, and M₃ receptor, as well as detrusor M₂ and M₃ receptor in rat bladders exposed to CYP treatment. In addition, BWDHW pretreatment reduced acidic ATP solution-induced bladder hyperactivity in rats by preventing hypersensitization of TRPV1 receptor in bladder mucosa activated by acidic stimulation and supressing overexpression of P2X₃ receptor in naïve bladder mucosa [88]. Furthermore, Tsai et al. demonstrated that BWDHW, through its active ingredient loganin, alleviates bladder overactivity as well as modulates substance P (SP)-induced oxidative injury and inflammation by inhibiting SP/neurokinin-1 receptor and nuclear factor kappa B/intercellular adhesion molecule 1 (NF-kB/ICAM-1) signaling pathways [145].

Fangjihuangqi Tang Fangjihuangqi Tang (FHT) is composed of four herbs: Radix Stephaniae Tetrandrae (fáng jǐ 防己) 12 g, Radix Astragali Mongolici (huáng qí 黄芪) 15 g, Rhizoma Atractylodis Macrocephalae (bái zhú 白术) 9 g, and Radix Glycyrrhizae (gān cǎo 甘草) 6 g. It was first described in the ancient Chinese medical classic Jin Gui Yao Lue (金贵要略, Synopsis of Golden Chamber), and has been one of the most common TCM prescription to treat dysuria and edema for more than 1800 years. A study on benign prostatic hyperplasia (BPH) rats showed that 4-week FHT treatment could alleviate symptoms of lower urinary tract dysfunction by modulating smooth muscles in the bladder and urethra instead of lowering the volume of the enlarged prostate itself. It was speculated that one of the mechanisms of FHT might be related to active ingredients with calcium channel blocking effects and thus the constraint of the internal flow of Ca^{2+} [31].

Ji-Sheng-Shen-Qi-Wan (*Gosha-jinki-gan*) Ji-Sheng-Shen-Qi-Wan (JSSQW), also called Gosha-jinki-gan, has gained wide application as a treatment for patients suffering from LUTS, diabetic neuropathy, and nocturia in China and Japan. Traditionally, it is used to treat water accumulation caused by kidney yang deficiency. It was first recorded in the Southern Song Dynasty (AD 1127–1279). Containing 10 ingredients, JSSQW is a modification of BWDHW with the addition of *Plantaginis semen* (chē qián zǐ 车前子) and *Achyranthis radix* (niú xī 牛膝).

In basic research, JSSQW was found to improve bladder hyperactivity induced by intravesical installation of acetic acid (AA) through inhibition of resiniferatoxin (RTX)-sensitive bladder afferent neurons in rats [172]. In a rat model of AA induced OAB, Gosha-jinki-ganfed rats exhibited longer intercontractile intervals and smaller contraction amplitudes in cystometry, and also lower dopamine and serotonin levels in plasma, compared with untreated controls. These results imply that JSSQW may have an impact on both the afferent and efferent micturition reflex and may exert central effects on micturition mechanisms. By regulating the balance of sympathetic and parasympathetic nervous systems to maintain a lower level of activity, it effectively restrains bladder overactivity [112]. Moreover, a later study demonstrated that pretreatment with JSSQW may prevent the bladder urothelium from overexpressing tachykinins (including neurokinin A, neurokinin B and substance P) and TRPV1 and P2X₃ receptors in rats subjected to intravesical AA stimulation. Besides, the authors further indicated that JSSQW may reduced expression of transmitter proteins and sensory receptors, without damaging nerve fibers [62]. A clinical trial reported that patients with nocturia exhibited decrease in both nocturia episodes and the IPSS after 12-week JSSQW treatment [161]. Thus, as addressed in literature, JSSQW mixtures show potential in offering alternative therapeutic option for OAB.

Modified Ojayeonjonghwan (Wuzi Yanzong Wan) Ojayeonjonghwan (Wuzi Yanzong Wan) consists of five different fruits and seeds obtained from five types of berries: Psyllium, Cuscuta chinensis Lam, Lycium chinense Miller, Rubus coreanus Miquel, and Schisandra chinensis Baillon. A new berry mixture formula was developed in South Korea, and it is a modification of Ojayeonjonghwan with Psyllium replaced by Cornus officinalis Sieb. Bae, Lee et al. used a partial BOO animal model to demonstrate that the modified Ojayeonjonghwan (MO) exhibited similar pharmacologic activities to solifenacin in controlling DO induced by BOO via anti-inflammatory effect and antioxidant effects, as well as the increase of the NO pathway [15].

Sang-Piao-Xiao-San (Mantis Formula) Sang-Piao-Xiao-San (Mantis Formula, 桑螵蛸散, SPXS) was first described in Ben Cao Yan Yi (本草衍义, Augmented Materia Medica) in the Northern Song Dynasty (AD 960-1127) for its effectiveness in addressing conditions characterized by heart and kidney deficiency, such as urinary incontinence accompanied by spermatorrhea. It is composed of Mantidis ootheca (sāng piāo xiāo 桑 螵蛸), Radix Polygalae (yuǎn zhì 远志), Rhizoma Acori Tatarinowii (shí chāng pú 石菖蒲), Fossilia Ossis Mastodi (Dragon's Bone, lóng gǔ 龙骨), Radix Panacis Ginseng (rén shēn 人参), Radix Angelicae (dāng guī 当归), and Carapax Testudinis et Plastrum. Sāng piāo xiāo means "mantis eggs in a foamy pouch". Mantidis ootheca is the main herb in this formula. It has been discovered to induce relaxation of vascular smooth muscle via endothelium-dependent activation of PI3K/AKT-mediated NO-cyclic guanosine 3',5'-monophosphate (cGMP)-protein kinase G (PKG) signaling pathway, upregulating NO production, and via possible involvement of K+channel [80]. A clinical study in patients with OAB showed co-treatment of SPXS and BZYQT decreases urinary frequency, urgency and urge incontinence, and enhances the voided volume and patient QOL [95]. Lu et al., studied the effects of SPXS and solifenacin in patients with OAB after menopause. They reported that SPXS combined with solifenacin improved TCM symptom scores, as well as the scores of urination, nocturnal urination, urgency of urination and urgency incontinence compared to treatment with solifenacin alone. It improved bladder compliance, maximum urinary flow rate and maximum bladder capacity, the initial urine volume (VFD), and also lower NGF and NGF/Cr level to a greater extent than using solifenacin alone.

Suo-Quan-Wan Suo-Quan-Wan (SQW) is a classical phytotherapeutic formula in TCM consisting of three herbs: Alpinia oxyphylla Mig (yì zhì rén 益智仁), Lindera radix (wū yào 乌药), and Dioscorea rhizoma (shān yào 山药). SQW was first recorded in the Southern Song Dynasty (AD 1127-1279) and has been frequently applied in relieving nocturnal enuresis and frequent urination. Lai et al. reported that SQW reduced TRPV1 receptors expression in rat bladders and slowed down the advancement of bladder overactivity in a rat model of partial BOO [85]. In a later study with TRPV1 knockout mice, they provided additional evidence that SQW enhances bladder function by regulating TRPV1 receptors [86]. In another study by Xu et al., SQW was found to enhance bladder control, storage capacity and contraction ability in aging mice by increasing the sensitivity and expression of β_3 -adrenoceptor (β_3 -AR) [160]. Recent research discovered SQW's protective effects against OAB and bladder dysfunction in diabetic mice. SQW treatment remarkably improved urodynamic urination with reduced non-voiding contraction (NVC) frequency, maximum bladder capacity (MBC), residual volume (RV), and bladder compliance (BC), and enhanced voided efficiency (VE). It also attenuated thickened bladder wall in diabetic mice, decreased DSM strips contraction response for stimuli including α , β -methylene ATP and carbachol. The mechanism involves upregulating motor protein myosin Va and transporter protein SLC17A9 in the bladder [151].

Wenglitong *capsule* Wenglitong capsule (WLT) is a medicinal preparation that contains 11 herbal ingredients: Semen Coicis (Ma-yuen jobstears seed, yì yǐ rén 薏苡仁), Bulbus Fritillariae Thunbergii (Chekiang fritillary bulb, zhè bèi mǔ 浙贝母), Caulis Clematidis Armandii (Armand clematis stem, chuān mù tōng 木通), Fructus Gardeniae (Cape jasmine, zhī zǐ 栀 子), Flos Lonicerae Japonicae (Japanese honeysuckle flower bud, jīn yín huā 金银花), Flos Inulae Japonicae (Japanese inula flower, xuán fù huā 旋覆花), Lycopi Herba (Hirsute bugleweed herb, zé lán 泽兰), Verdigris (tóng lù 铜绿), Radix Glycyrrhizae (Liquorice root, gān cǎo 甘草), Radix Astragali Mongolici (huáng qí 黄芪) and Rheum officinale (dà huáng 大黄). In a clinical trial on 182 female OAB patients, treatment with WLT reduced urgency incontinence, urinary frequency and significantly improved OAB symptoms, while exhibiting a slower onset and lower effectiveness compared to tolterodine, the treatment presented a favorable profile with fewer adverse effects. In addition, The combined administration of WLT and tolterodine demonstrated greater effectiveness in alleviating symptoms of OAB compared to using tolterodine alone [159].

Non-TCM formulations

Choreito (CRT) As a traditional Japanese (Kampo) medicine, Choreito (CRT) finds extensive application in Japan to treat OAB and other lower urinary tract symptoms. CRT consists of five ingredients including aluminum silicate hydrate with silicon dioxide, *Alisma* rhizome, *Polyporus* sclerotium, *Poria* sclerotium, and donkey glue. In rats, CRT demonstrated the ability to reduce DO induced by intravesical AA instillation, which appears to be mediated via alleviating urothelial damage and regulating excess blood flow [146].

Eviprostat The phytotherapeutic agent Eviprostat is a herbal remedy, consists of a mixture of whole plant extract deprived from several plants including Chimaphila umbellate (umbellate wintergreen), Populus tremula (aspen), Pulsatilla pratensis (small pasque flower) and Equisetum arvense (horsetail). This combination is blended with wheat-germ oil. With a history of over 50 years of prescription in Germany and Japan, it is one of the most extensively utilized phytotherapeutics to treat LUTS in BPH. And it is well known to exhibit antioxidant and antiinflammatory activities, which have been investigated and validated in multiple studies. It was reported that Eviprostat was found to reduce the levels of 8-hydroxy-2' -deoxyguanosine (8-OHDG), a urinary marker of oxidative stress, in both a rabbit model of surgically induced partial BOO and patients with LUTS related to BPH [104]. In another animal study on a rat model of bladder overdistension and emptying (OE), Eviprostat reduced inflammation and oxidative stress in OE rat bladders. It effectively prevented the reduction bladder blood flow (BBF) and the elevation in bladder weight, malondialdehyde levels (a marker of oxidative stress), proinflammatory cytokines and myeloperoxidase activity [77]. It has also been found that Eviprostat improved overactive bladder contractile response and downregulated the increased levels of cytokines associated with cyclophosphamide-induced cystitis [110]. Clinical studies on Eviprostat demonstrated clea improvements in various parameters including IPSS, QoL score, and maximum and average urinary flow rates, increased prostatic volume, and reduced prostatic inflammation, without occurrence of any severe adverse effects [64, 104, 135].

Granu Fink femina Granu Fink femina is obtained from seed oil from the combination of Uromedic pumpkin (cultivar of *Cucurbita pepo*), Rhus aromatica (fragrant

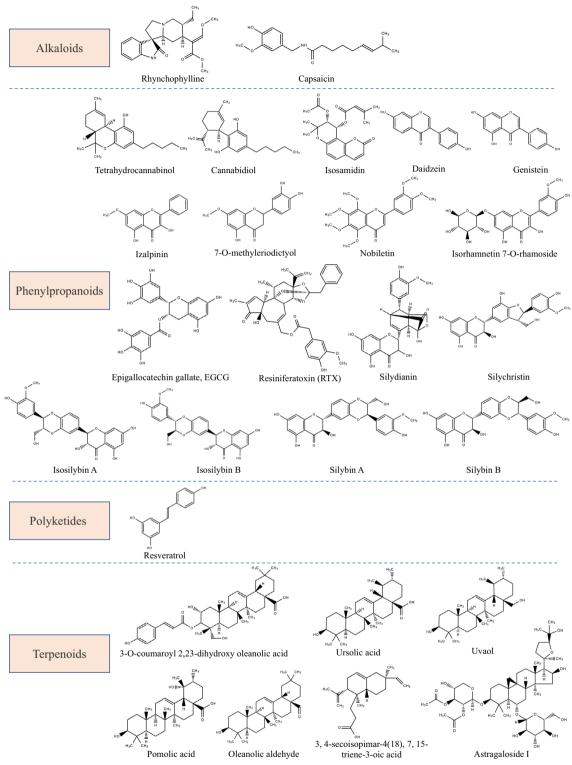


Fig. 3 Structures of phytochemicals used for treating OAB

sumach) bark extract, and *Humulus lupulus* (hop) cone extract. A clinical study [49] on 117 women (age: 21–78 year) with OAB showed that Granu Fink femina exhibited the ability to decrease urination frequency and reduce the average frequency of leakages and pad usage among patients. Notably, it significantly improved all aspects of quality of life related to OAB after just 1 week of use, with further enhancements observed at 6 and 12 weeks. In addition to these positive effects, the observed excellent tolerability profile makes it a very promising therapeutic option for OAB.

Kubiker Kubiker (Naturmed, Montegranaro, FM, Italy) is a new complementary and alternative medicine (CAM), which has been proposed to treat OAB, containing vitamins (C and D), herbas (cucurbita maxima, capsicum annum, polygonum capsicatum) and amino acid L-Glutammina. In a randomized, controlled clinical study on 90 consecutive women (mean age 65 year; range 40–75) with symptoms of OAB, Kubiker was found to reduce daily micturitions, nocturia and episodes of urge incontinence, improve Patient Perception of Intensity of Urgency Scale (PPIUS), Overactive Bladder questionnaire Short Form (OAB-q SF) and Patient Global Impression of Improvement questionnaire (PGI-I), in a more effective level compared to Solifenacin Succinate [148].

Urox Urox is a herbal mixure of 3 phytomedicines that have well established traditional uses, including *Crataeva nurvala* (used in Ayurvedic Medicine), *Equisetum arvense* (an herbal remedy traced back to ancient Roman and Greek eras) and *Lindera aggregata* (wū yào 乌克, used in TCM). Efficacy of Urox on a range of bladder symptoms were studied clinically in a randomized, double-blind, placebo controlled trial with 150 participants. The treatment group exhibited a decrease in episodes of nocturia, symptoms of urgency, and total incontinence. After the treatment, notable enhancements in quality of life were reported, accompanied by minimal adverse effects [128].

Discussion and conclusion

In recent years, there have been notable accomplishments in utilizing medicinal plants to treat OAB. This article reviews the current application as well as pharmological and clinical studies of medicinal plants or hebal formulations in OAB treatment, hoping to bring novel perspectives for the management and investigation of OAB.

Effective OAB therapy options are still very limited while patient compliance of therapeutic regimens is quite low. Alternative therapies are pursued by patients to mitigate symptoms of OAB. Accumulating evidence indicates the promising potential of medicinal plants and natural products in prevention and treatment of OAB, showing greater effectiveness and tolerability. Due to the differences in context and focus of natural product research and the complexity of ancient medicinal theories, the acceptability and clinical application of medicinal plants and natural products in Western medicine are greatly hindered. It is thus essential to conduct pharmacological evaluation using modern scientific strategies. Isolation and identification of the active ingredient(s) present in plants responsible for their biological or therapeutic activities are foundamentally important for understanding the underlying mechanisms. The present review shows that most of the plant extracts used to treat OAB are aqueous extracts, while the remaining are lipidic extracts or essential oils. Until now, only a few phytochemicals have been isolated and characterized for their pharmacological activities against OAB, and it is necessary to put more efforts into making progress in this aspect.

Limitation in study design is another obstacle for OAB herbal treatment. Firstly, the plant species utilized in the same treatment regimen may differ across publications, and it is important to note that a TCM herb may not consistently originate from a single plant species. Thus, the botanical Latin names of the plant species should be carefully confirmed. In addition, the quality of herbs/ plants could directly influence their pharmacological activities and clinical effectiveness. Hence, it is crucial to accurately identify authentic herbs/plants. Geo-authentic plants are cultivated in their native regions, where the climate and ecological conditions are optimal for producing high-potency herbal products. The desired parts of these plants are harvested at the peak of their season and in a specific manner to ensure the preservation of their medicinal properties without compromise. To ensure the quality and safety of herbs, it is important to choose GAP suppliers with legitimate sources of geo-authentic herbs and GMP pharmaceutical manufacturers with established standardization procedures.

What's more, various types of animal models for OAB are utilized, each with distinct applications and scopes [93]. Hence, how to choose an appropriate and suitable model for medicinal plants targeting different mechanisms needs further exploration.

Based on the review of existing evidence of medicinal plants, natural products and herbal formulations used in treating OAB, we summarized their possible interverntion mechanisms in the unrinary bladder (Fig. 2). Considering the complicated and elusive pathophysiology of OAB, the mechanisms of treatment of OAB with medicinal plants or natural products are

complex and the exact mechanism of different agents remains to be fully elucidated and verified.

Previous studies indicated phytochemicals from natural sources has a higher pharmacokinetic stability than synthetic drugs in the body. Due to their nature as small molecular compounds, natural products exhibit rapid absorption and high permeability. It is suggested different plant extracts components have synergistic effects beneficial for their bioavailability. The precise mechanism of action and pharmacokinetic properties including absorption, distribution, metabolism and excretion (ADME) of biologically active ingredients should be thoroughly investigated. Moreover, the combination of traditional medicine or natural products with conventional chemical drugs has emerged as a novel avenue of research and their synergistic actions have been increasingly studied in recent years. Herbal formulations have a long-standing history of utilization in the management of OAB, both in traditional practices and contemporary times. In recent years, a plethora of scientific studies have been conducted to enhance our comprehension of the efficacy and underlying mechanisms of these formulations. The efficacy-enhancing and toxicity-reducing effects of different kinds of herbal combinations are an attractive strategy, considering the multifactorial pathogenesis of OAB and the limitations of current available therapeutic options.

In conclusion, this review yielded an evidence basis of various medicinal plants and natural products used for OAB treatment. However, none of these herbal drugs have advanced to become novel clinical therapy options for OAB. Consequently, there is still a significant demand for effective and well-tolerated phytopharmaceuticals in this regard. Promising new alternative herbal treatment strategies are emerging with high safety level and efficacy worthy of clinical application. There is a growing aspiration to foster the development of OAB management. Nevertheless, the existing cases of medicinal plants or natural products treating OAB are still relatively limited, and some of them have been only used in traditional ways without modern scientific research evidence. This review would serve as a reference basis for researchers investigating OAB and encourage more relevant pharmacological and clinical research on those understudied natural medicines. Clinical trials using phytochemicals or hebal formulations against OAB are still in infancy. Future rigorously designed controlled studies will allow the validation of their place in the therapeutic arsenal for OAB.

Abbreviations

AA	Acetic acid
Alpha, beta-MeATP	Alpha, beta-methylene ATP
AWR	Abdominal withdrawal reflex
BBF	Bladder blood flow
BE	Bethanechol
CYP	Cyclophosphamide

DHP	Dihydropyridine
DO	Detrusor overactivity
DSM	Detrusor smooth muscle
EFS	Electrical field stimulation
EMG	Electromyogram
ER	Endoplasmic reticulum
FDC	First detrusor contraction
ICAM-1	Intercellular adhesion molecule 1
IL-1β	Interleukin-1β
IPSS	International Prostate Symptom Scores
LUTS	Lower urinary tract symptoms
MCC	Maximal cytometric capacity
MS	Multiple sclerosis
NF-kB	Nuclear factor kappa B
NIH-CPSI	National Institute of Health—Chronic Prostatitis Symp-
	tom Index
NGF	Nerve growth factor
NOD	Neurogenic detrusor overactivity
OAB	Overactive bladder
OAB-q SF	Overactive Bladder questionnaire Short Form
OABSS	Overactive bladder symptom score
PGIC	Patient's Global Impression of Change
PGI-I	Patient Global Impression of Improvement
	questionnaire
PPIUS	Patient Perception of Intensity of Urgency Scale
QOL	Quality of life
RA	Retinyl acetate
RTX	Resiniferatoxin
SCF	Stem cell factor
SIC17A0	Soluto Carrier Family 17 Member 9

SLC17A9	Solute Carrier Family 17 Member 9
SNARE	Soluble N-ethylmaleimide-sensitive-factor attachment
	protein receptor
TCM	Traditional Chinese Medicine
TNF-α	Tumor necrosis factor- α
TRP	Transient receptor potential
TRPV1	Transient receptor potential V1
UPK3A	Uroplakin 3A

Acknowledgements

This paper was proofread by Mr. Ivo de Noronha Vital.

Author contributions

HXC collected, analysed and interpreted the literature data, proposed and wrote the review. MPMH revised and proofread the manuscript, SMYL proposed and reviewed the content of the review article. All authors read and approved the final manuscript.

Funding

This work was supported by the Science and Technology Development Fund, Macau SAR (File no. 0016/2019/AKP), Shenzhen Science and Technology Innovation Commission (EF038/ICMS-LMY/2021/SZSTIC) and the University of Macau (MYRG2020-00183-ICMS)

Availability of data and materials

All data are fully available without restriction.

Declarations

Ethics approval and consent to participate Not applicable.

Consent for publication

Not applicable.

Competing interests

The authors declare that they have no competing interests.

Received: 8 August 2023 Accepted: 2 January 2024 Published online: 27 March 2024

References

- 1. Abdel-Salam OM. Capsaicin as a therapeutic molecule. Prog Drug Res. 2014;68:311–4.
- Abrams P, Cardozo L, Fall M, Griffiths D, Rosier P, Ulmsten U, Van Kerrebroeck P, Victor A, Wein A. The standardisation of terminology in lower urinary tract function: report from the standardisation sub-committee of the International Continence Society. Urology. 2003;61:37–49.
- Abu-Niaaj L, Abu-Zarga M, Sabri S, Abdalla S. Isolation and biological effects of 7-O-methyleriodictyol, a flavanone isolated from *Artemisia monosperma*, on rat isolated smooth muscles. Planta Med. 1993;59:42–5.
- Agbabiaka TB, Pittler MH, Wider B, Ernst E. Serenoa repens (saw palmetto): a systematic review of adverse events. Drug Saf. 2009;32:637–47.
- Ahmad R, Riaz M, Khan A, Aljamea A, Algheryafi M, Sewaket D, Alqathama A. Ganoderma lucidum (Reishi) an edible mushroom; a comprehensive and critical review of its nutritional, cosmeceutical, mycochemical, pharmacological, clinical, and toxicological properties. Phytother Res. 2021;35:6030–62.
- Alexandre EC, Calmasini FB, de Oliveira MG, Silva FH, da Silva CPV, André DM, Leonardo FC, Delbin MA, Antunes E. Chronic treatment with resveratrol improves overactive bladder in obese mice via antioxidant activity. Eur J Pharmacol. 2016;788:29–36.
- Amor Stander E, Williams W, Rautenbach F, Le Roes-Hill M, Mgwatyu Y, Marnewick J, Hesse U. Visualization of aspalathin in rooibos (Aspalathus linearis) plant and herbal tea extracts using thin-layer chromatography. Molecules. 2019;24:938.
- 8. Andersson KE. Detrusor myocyte activity and afferent signaling. Neurourol Urodyn. 2010;29:97–106.
- Andersson KE. Potential future pharmacological treatment of bladder dysfunction. Basic Clin Pharmacol Toxicol. 2016;119(Suppl 3):75–85.
- Andersson KE, Chapple CR, Cardozo L, Cruz F, Hashim H, Michel MC, Tannenbaum C, Wein AJ. Pharmacological treatment of overactive bladder: report from the International Consultation on Incontinence. Curr Opin Urol. 2009;19:380–94.
- AnderssonK-E AR, CardozooLD CC, DrutzHP FAE, Haab F, Navarrete V. The pharmacological treatment of urinary incontinence. BJU Int. 1999;84:9230947.
- Anjum I, Mushtaq MN, UI Hassan S. Medicinal plants used to treat overactive bladder. Altern Ther Health Med. 2020.
- Asaduzzaman AKM, Chun B-S, Kabir SR. <i>Vitis vinifera</i>
 assisted silver nanoparticles with antibacterial and antiproliferative activity against ehrlich ascites carcinoma cells. J Nanoparticles. 2016;2016;6898926.
- Badawi JK, Uecelehan H, Hatzinger M, Michel MS, Haferkamp A, Bross S. Relaxant effects of beta-adrenergic agonists on porcine and human detrusor muscle. Acta Physiol Scand. 2005;185:151–9.
- Bae S, Lee KW, Jeong HC, Park BH, Bae WJ, Han CH, Kim SW. Effects of a combination of herbal extracts (modified Ojayeonjonghwan (Wuzi Yanzong wan)) on partial urethral obstruction-induced detrusor overactivity in rats: impact on the nitric oxide pathway and oxidative stress. BMC Complement Altern Med. 2019;19:64.
- Barnes J, Anderson LA, Phillipson JD. St John's wort (Hypericum perforatum L.): a review of its chemistry, pharmacology and clinical properties. J Pharm Pharmacol. 2001;53:583–600.
- Bayliss M, Wu C, Newgreen D, Mundy AR, Fry CH. A quantitative study of atropine-resistant contractile responses in human detrusor smooth muscle, from stable, unstable and obstructed bladders. J Urol. 1999;162:1833–9.
- Betschart C, von Mandach U, Seifert B, Scheiner D, Perucchini D, Fink D, Geissbühler V. Randomized, double-blind placebo-controlled trial with Bryophyllum pinnatum versus placebo for the treatment of overactive bladder in postmenopausal women. Phytomedicine. 2013;20:351–8.
- Bijak M. Silybin, a major bioactive component of milk thistle (Silybum marianum L. Gaernt.)-chemistry, bioavailability, and metabolism. Molecules. 2017;22:1942.
- 20. Birder L, Andersson KE. Urothelial signaling. Physiol Rev. 2013;93:653-80.
- 21. Borchert VE, Czyborra P, Fetscher C, Goepel M, Michel MC. Extracts from Rhois aromatica and Solidaginis virgaurea inhibit rat and human

- bladder contraction. Naunyn Schmiedebergs Arch Pharmacol. 2004;369:281–6.
- Bory S, Lubinsky P, Risterucci AM, Noyer JL, Grisoni M, Duval MF, Besse P. Patterns of introduction and diversification of Vanilla planifolia (Orchidaceae) in Reunion Island (Indian Ocean). Am J Bot. 2008;95:805–15.
- 23. Brading AF. A myogenic basis for the overactive bladder. Urology. 1997;50:57–67.
- Brady CM, DasGupta R, Dalton C, Wiseman OJ, Berkley KJ, Fowler CJ. An open-label pilot study of cannabis-based extracts for bladder dysfunction in advanced multiple sclerosis. Mult Scler. 2004;10:425–33.
- Butnariu M, Samfira I. Vegetal metabolomics to seeds of galium aparine. J Bioequiv Availab. 2013;5: e45.
- Capasso R, Aviello G, Borrelli F, Romano B, Ferro M, Castaldo L, Montanaro V, Altieri V, Izzo AA. Inhibitory effect of standardized cannabis sativa extract and its ingredient cannabidiol on rat and human bladder contractility. Urology. 2011;77:1006.e1009-1006.e1015.
- 27. Capasso R, Borrelli F, Capasso F, Mascolo N, Izzo AA. Inhibitory effect of the antidepressant St. John's wort (hypericum perforatum) on rat bladder contractility in vitro. Urology. 2004;64:168–72.
- Capasso R, Izzo AA, Romussi G, Capasso F, De Tommasi N, Bisio A, Mascolo N. A secoisopimarane diterpenoid from Salvia cinnabarina inhibits rat urinary bladder contractility in vitro. Planta Med. 2004;70:185–8.
- Cetinus SA, Göze I, Saraç B, Vural N. Scavenging effect and antispasmodic activity of the essential oil of Cyclotrichium niveum. Fitoterapia. 2007;78:129–33.
- Chaiittianan R, Sutthanut K, Rattanathongkom A. Purple corn silk: a potential anti-obesity agent with inhibition on adipogenesis and induction on lipolysis and apoptosis in adipocytes. J Ethnopharmacol. 2017;201:9–16.
- 31. Chen G, Liu H, Cheng F. Fangjihuangqi Tang improved lower urinary tract dysfunction in benign prostatic hyperplasia rats model. J Tradit Chin Med. 2013;33:349–54.
- Chen YH, Chen WC, Liu PL, Chen HY. Astragalus polysaccharides and astragaloside IV ameliorates cyclophosphamide-induced mouse model of overactive bladder. Taiwan J Obstet Gynecol. 2020;59:248–55.
- Cheng H, Shi Y, Wei Q, Li Z, Lin X. Buzhong Yiqi Decoction and Propiverine in Treating 34 Patients with Overactive Bladder with Qi Deficency Syndrome (补中益气汤与丙哌维林联合治疗气虚型膀胱 过度活动症 34例). Fujian J Tradit Chin Med. 2011;42:21–2.
- Chughtai B, Kavaler E, Lee R, Te A, Kaplan SA, Lowe F. Use of herbal supplements for overactive bladder. Rev Urol. 2013;15:93–6.
- Coolsaet BL, Van Duyl WA, Van Os-Bossagh P, De Bakker HV. New concepts in relation to urge and detrusor activity. Neurourol Urodyn. 1993;12:463–71.
- de Sèze M, Wiart L, Ferrière J, de Sèze MP, Joseph P, Barat M. Intravesical instillation of capsaicin in urology: a review of the literature. Eur Urol. 1999;36:267–77.
- Drake MJ, Harvey IJ, Gillespie JI, Van Duyl WA. Localized contractions in the normal human bladder and in urinary urgency. BJU Int. 2005;95:1002–5.
- Ekiert H, Pajor J, Klin P, Rzepiela A, Ślesak H, Szopa A. Significance of Artemisia Vulgaris L. (Common Mugwort) in the history of medicine and its possible contemporary applications substantiated by phytochemical and pharmacological studies. Molecules. 2020;25:4415.
- Emilio Sacco RB. Mirabegron, a novel, non-antimuscarinic drug for the overactive bladder: an up-to-dated review. World J Obstet Gynecol. 2013;2:65–73.
- Eser N, Göçmen C, Erdoğan S, Büyüknacar HS, Kumcu EK, Açıkalın A, Önder S. Effect of silymarin on bladder overactivity in cyclophosphamide-induced cystitis rat model. Phytomedicine. 2012;19:840–5.
- Espinosa-Juárez JV, Colado-Velázquez JI, Mailloux-Salinas P, Medina-Contreras J, Correa-López PV, Gómez-Viquez NL, Meza-Cuenca F, Huang F, Bravo G. Beneficial effects of lipidic extracts of saladette tomato pomace and Serenoa repens on prostate and bladder health in obese male Wistar rats. J Sci Food Agric. 2017;97:4451–8.
- 42. Fiume MM, Bergfeld WF, Belsito DV, Hill RA, Klaassen CD, Liebler DC, Marks JG Jr, Shank RC, Slaga TJ, Snyder PW, Andersen FA. Safety

assessment of Vitis vinifera (grape)-derived ingredients as used in cosmetics. Int J Toxicol. 2014;33:48s–83s.

- Fowler CJ, Griffiths D, de Groat WC. The neural control of micturition. Nat Rev Neurosci. 2008;9:453–66.
- 44. Francis JA, Leggett RE, Schuler C, Levin RM. Effect of hydrogen peroxide on contractility and citrate synthase activity of the rabbit urinary bladder in the presence and absence of resveratrol and a whole-grape suspension. Mol Cell Biochem. 2014;391:233–9.
- Francis JA, Leggett RE, Schuler C, Levin RM. Comparative biochemical responses and antioxidant activities of the rabbit urinary bladder to whole grapes versus resveratrol. Mol Cell Biochem. 2015;410:121–9.
- 46. Freeman RM, Adekanmi O, Waterfield MR, Waterfield AE, Wright D, Zajicek J. The effect of cannabis on urge incontinence in patients with multiple sclerosis: a multicentre, randomised placebo-controlled trial (CAMS-LUTS). Int Urogynecol J Pelvic Floor Dysfunct. 2006;17:636–41.
- Fry CH, Chakrabarty B, Hashitani H, Andersson KE, McCloskey K, Jabr RI, Drake MJ. New targets for overactive bladder-ICI-RS 2109. Neurourol Urodyn. 2020;39(Suppl 3):S113-s121.
- 48. Fürer K, Eberli D, Betschart C, Brenneisen R, De Mieri M, Hamburger M, Mennet-von Eiff M, Potterat O, Schnelle M, Simões-Wüst AP, von Mandach U. Inhibition of porcine detrusor contractility by the flavonoid fraction of Bryophyllum pinnatum–a potential phytotherapeutic drug for the treatment of the overactive bladder syndrome. Phytomedicine. 2015;22:158–64.
- Gauruder-Burmester A, Heim S, Patz B, Seibt S. Cucurbita pepo-rhus aromatica-humulus lupulus combination reduces overactive bladder symptoms in women—a noninterventional study. Planta Med. 2019;85:1044–53.
- Geavlete P, Multescu R, Geavlete B. Serenoa repens extract in the treatment of benign prostatic hyperplasia. Ther Adv Urol. 2011;3:193–8.
- 51. Giulianelli R, Pecoraro S, Sepe G, Leonardi R, Gentile BC, Albanesi L, Brunori S, Mavilla L, Pisanti F, Giannella R, Morello P, Tuzzolo D, Coscione M, Galasso F, D'Angelo T, Ferravante P, Morelli E, Miragliuolo A. Multicentre study on the efficacy and tolerability of an extract of Serenoa repens in patients with chronic benign prostate conditions associated with inflammation. Arch Ital Urol Androl. 2012;84:94–8.
- 52. Guo C, Yang B, Gu W, Peng B, Xia S, Yang F, Wen D, Geng J, Zhang Y, Zheng J. Intravesical resiniferatoxin for the treatment of storage lower urinary tract symptoms in patients with either interstitial cystitis or detrusor overactivity: a meta-analysis. PLoS ONE. 2013;8: e82591.
- Han JS, Kim JG, Le TPL, Cho YB, Lee MK, Hwang BY. Pentacyclic triterpenes with nitric oxide inhibitory activity from Potentilla chinensis. Bioorg Chem. 2021;108: 104659.
- Haylen BT, de Ridder D, Freeman RM, Swift SE, Berghmans B, Lee J, Monga A, Petri E, Rizk DE, Sand PK, Schaer GN. An International Urogynecological Association (IUGA)/International Continence Society (ICS) joint report on the terminology for female pelvic floor dysfunction. Int Urogynecol J. 2010;21:5–26.
- Heng YJ, Saunders CI, Kunde DA, Geraghty DP. TRPV1, NK1 receptor and substance P immunoreactivity and gene expression in the rat lumbosacral spinal cord and urinary bladder after systemic, low dose vanilloid administration. Regul Pept. 2011;167:250–8.
- Hernández-Pérez T, Gómez-García MDR, Valverde ME, Paredes-López O. Capsicum annuum (hot pepper): an ancient Latin-American crop with outstanding bioactive compounds and nutraceutical potential. A review. Compr Rev Food Sci Food Saf. 2020;19:2972–93.
- 57. Holstege G, Mouton LJ. Central nervous system control of micturition. Int Rev Neurobiol. 2003;56:123–45.
- Hou T, Netala VR, Zhang H, Xing Y, Li H, Zhang Z. Perilla frutescens: a rich source of pharmacological active compounds. Molecules. 2022;27:3578.
- Hulls CM, Lentle RG, King QM, Reynolds GW, Chambers JP. Spatiotemporal analysis of spontaneous myogenic contractions in the urinary bladder of the rabbit: timing and patterns reflect reported electrophysiology. Am J Physiol Renal Physiol. 2017;313:F687-f698.
- Hung LM, Chen JK, Huang SS, Lee RS, Su MJ. Cardioprotective effect of resveratrol, a natural antioxidant derived from grapes. Cardiovasc Res. 2000;47:549–55.
- Hutchinson A, Nesbitt A, Joshi A, Clubb A, Perera M. Overactive bladder syndrome: management and treatment options. Aust J Gen Pract. 2020;49:593–8.

- Imamura T, Ishizuka O, Aizawa N, Zhong C, Ogawa T, Nakayama T, Tanabe T, Nishizawa O. Gosha-jinki-gan reduces transmitter proteins and sensory receptors associated with C fiber activation induced by acetic acid in rat urinary bladder. Neurourol Urodyn. 2008;27:832–7.
- 63. Imamura T, Ishizuka O, Zhong C, Ogawa T, Nakayama T, Kurizaki Y, Tanabe T, Nishizawa O, Andersson KE. An extract (THC-002) of Ba-Wei-Die-Huang-Wan inhibits expression of tachykinins, and P2X3 and TRPV1 receptors, and inhibits ATP-induced detrusor overactivity in spontaneously hypertensive rats. Neurourol Urodyn. 2009;28:529–34.
- Ishigooka M, Hashimoto T, Hayami S, Tomaru M, Nakada T, Mitobe K. Clinical and retrospective evaluation of Eviprostat: a non-hormonal and non-neuropharmacological agent for benign prostatic hyperplasia. Int Urol Nephrol. 1995;27:61–6.
- Ito Y, Kojima N, Hikiyama E, Onogi H, Yamada S. Extract of *Peucedanum japonicum*, an umbelliferae plant, alleviated acetic acid-induced hypertensive bladder response in rats. Neurourol Urodyn. 2013;32:728–9.
- Ito Y, Seki M, Nishioka Y, Kimura M, Yasuda A, Kirimoto T, Yasuda T, Yamada S. Pharmacological effects of Hachi-mi-jio-gan extract (Harncare) on the contractile response and on pharmacologically relevant receptors in the rat bladder. Yakugaku Zasshi. 2009;129:957–64.
- Ito Y, Woo JT, Nishijima S, Sugaya K, Yamada S. Nobiletin, a flavone from shekwasha (Citrus depressa), alleviates hypertensive bladder response, Proceedings for Annual Meeting of The Japanese Pharmacological Society WCP2018 (The 18th World Congress of Basic and Clinical Pharmacology). Japanese Pharmacological Society, pp. PO2-4-13. 2018.
- Duke JA, M.J.B.-G., Judi Ducelliar and Peggy-Ann K. Duke. Handbook of medicinal herbs. CRC Press, Boca Raton. 2002.
- 69. Ji X, Yin M, Nie H, Liu Y. A review of isolation, chemical properties, and bioactivities of polysaccharides from Bletilla striata. Biomed Res Int. 2020;2020:5391379.
- Jiang HM, Fu DW, Zang LE, Si SB, Song B. Effects of rhynchophylline on the contractions of isolated rat urinary bladder strips. Shenyang Yao Ke Da Xue Xue Bao. 2011;28:391–5.
- Jiang HM, Fu DW, Zang LE, Si SB, Song B. Effects of Rhynchophylline on relaxation and contraction of the bladder detrusor in rats. Eur Rev Med Pharmacol Sci. 2013;17:2190–7.
- Juan YS, Chuang SM, Lee YL, Long CY, Wu TH, Chang WC, Levin RM, Liu KM, Huang CH. Green tea catechins decrease oxidative stress in surgical menopause-induced overactive bladder in a rat model. BJU Int. 2012;110:E236-244.
- Juszczak K, Adamowicz J, Zapała Ł, Kluz T, Adamczyk P, Wdowiak A, Bojar I, Misiek M, Grzybowska ME, Stangel-Wójcikiewicz K, Poleszak E, Pokrywczyńska M, Drewa T, Wróbel A. Potentilla chinensis aqueous extract attenuates cyclophosphamide-induced hemorrhagic cystitis in rat model. Sci Rep. 2022;12:13076.
- Kageyama S, Beppu M, Ohnogi H, Miyazaki S, Haruno A, Ito Y, Yamada S. Clinical effects of formulated food of peucedanum japonicum extract and saw palmetto extract in male patients with lower urinary tract symptoms. Low Urin Tract Symptoms. 2018;10:167–74.
- Karimi G, Vahabzadeh M, Lari P, Rashedinia M, Moshiri M. "Silymarin", a promising pharmacological agent for treatment of diseases. Iran J Basic Med Sci. 2011;14:308–17.
- Kavia RB, De Ridder D, Constantinescu CS, Stott CG, Fowler CJ. Randomized controlled trial of Sativex to treat detrusor overactivity in multiple sclerosis. Mult Scler. 2010;16:1349–59.
- Kawai Y, Oka M, Kyotani J, Oyama T, Matsumoto S, Kakizaki H. Effect of the phytotherapeutic agent eviprostat on the bladder in a rat model of bladder overdistension/emptying. Neurourol Urodyn. 2013;32:1031–7.
- 78. Khan A-U, Gilani A. Urinary bladder relaxant effect of artemisia vulgaris and aspalathus linearis. JAPS J Animal Plant Sci 2015;25.
- 79. Kim HJ, Yang HM, Kim DH, Kim HG, Jang WC, Lee YR. Effects of ylangylang essential oil on the relaxation of rat bladder muscle in vitro and white rabbit bladder in vivo. J Korean Med Sci. 2003;18:409–14.
- Kim HY, Lee YJ, Han BH, Yoon JJ, Ahn YM, Hong MH, Tan R, Kang DG, Lee HS. Mantidis ootheca induces vascular relaxation through PI3K/ AKT-mediated nitric oxide-cyclic GMP-protein kinase G signaling in endothelial cells. J Physiol Pharmacol. 2017;68:215–21.
- Kim J, Kim H, Kim KH. Effects of Bu-Zhong-Yi-Qi-Tang for the treatment of functional dyspepsia: a feasibility study protocol. Integr Med Res. 2017;6:317–24.

- Kim MK, Shin YS, Lee JH, Cho WJ, Kim DK. The prevalence of lower urinary tract symptoms and overactive bladder in South Korea: a crosssectional, population-based study. Int Neurourol J. 2022;26:31–6.
- Kimura S, Sinha N. Tomato (Solanum lycopersicum): a model fruitbearing crop. CSH Protoc 2008, pdb.emo105. 2008.
- 84. Kitamura N, Nishino M, Fujii A, Hashizume K, Nakamura J, Kondo H, Ohuchi A, Hase T, Murase T. Perilla extract improves frequent urination in spontaneously hypertensive rats with enhancement of the urothelial presence and anti-inflammatory effects. Int J Urol. 2018;25:298–304.
- Lai H, Tan B, Liang Z, Yan Q, Lian Q, Wu Q, Huang P, Cao H. Effect of the Chinese traditional prescription Suo Quan Wan on TRPV1 expression in the bladder of rats with bladder outlet obstruction. BMC Complement Altern Med. 2015;15:424.
- Lai H, Yan Q, Cao H, Chen P, Xu Y, Jiang W, Wu Q, Huang P, Tan B. Effect of SQW on the bladder function of mice lacking TRPV1. BMC Complement Altern Med. 2016;16:465.
- Leal C, Gouvinhas I, Santos RA, Rosa E, Silva AM, Saavedra MJ, Barros AIRNA. Potential application of grape (*Vitis vinifera* L.) stem extracts in the cosmetic and pharmaceutical industries: Valorization of a by-product. Ind Crops Products. 2020;154:112675.
- Lee WC, Wu CC, Chuang YC, Tain YL, Chiang PH. Ba-Wei-Die-Huang-Wan (Hachimi-jio-gan) can ameliorate cyclophosphamide-induced ongoing bladder overactivity and acidic adenosine triphosphate solutioninduced hyperactivity on rats prestimulated bladder. J Ethnopharmacol. 2016;184:1–9.
- Lee Y-L, Lin K-L, Wu B-N, Chuang S-M, Wu W-J, Lee Y-C, Ho W-T, Juan Y-S. Epigallocatechin-3-gallate alleviates bladder overactivity in a rat model with metabolic syndrome and ovarian hormone deficiency through mitochondria apoptosis pathways. Sci Rep. 2018;8:5358–5358.
- Levin RM, Xia L, Wei W, Schuler C, Leggett RE, Lin AD. Effects of Ganoderma Lucidum shell-broken spore on oxidative stress of the rabbit urinary bladder using an in vivo model of ischemia/reperfusion. Mol Cell Biochem. 2017;435:25–35.
- Li D, Wu J, Shen L, Li Y, Zhang Y. The curative effect observation of treatment of female overactive bladder (OAB) patients with pattern of collapse from qi deficiency by Chinese medicine Buzhong Yiqi Tang (补 中益气汤治疗气虚下陷型膀胱过度活动症28例疗效观察). Pract Clin J Integr Tradit Chin Western Med. 2012;2:8–9.
- Liang W, Teong IW, Koon JC, Lau CB, Fung KP, Leung PC. Inhibitory effects of salviae miltiorrhizae radix (danshen) and puerariae lobatae radix (gegen) in carbachol-induced rat detrusor smooth muscle contractility. Int J Physiol Pathophysiol Pharmacol. 2012;4:36–44.
- Liao Y, Du X, Fu Y, Liu L, Wei J, An Q, Luo X, Gao F, Jia S, Chang Y, Guo M, Liu H. Mechanism of traditional Chinese medicine in treating overactive bladder. Int Urol Nephrol. 2023;55:489–501.
- Lightner DJ, Gomelsky A, Souter L, Vasavada SP. Diagnosis and treatment of overactive bladder (non-neurogenic) in adults: AUA/SUFU Guideline Amendment 2019. J Urol. 2019;202:558–63.
- 95. Lin H, Chiang H-H, Chiang M-C, Chuang C-H. Assessment of Bu-Zhong-Yi-Qi-Tang and Sang-Piao-Xiao-San for overactive bladder in clinical efficacy (補中益氣湯合柔螵蛸散對過動膀胱症的臨床療效評估). J Integr Chin Western Med. 2003;5:77–82.
- 96. Liu Y-L, Lee W-C. Traditional Chinese medicine and herbal supplements for treating overactive bladder. Urol Sci. 2018;29:216.
- Liu YC, Lee WT, Liang CC, Lo TS, Hsieh WC, Lin YH. Beneficial effect of Bletilla striata extract solution on zymosan-induced interstitial cystitis in rat. Neurourol Urodyn. 2021;40:763–70.
- Lu Y, Li D, Wang L, Yuan M. Influence of Sangpiaoxiao San combined with solifenacin on urodynamic and urinary nerve growth factor of patients with overactive bladder after menopause (桑螵蛸散联合家利 那新对绝经后膀胱过度活动症患者尿动力学及尿液神经生长因子 的影响). Shaanxi J Tradit Chin Med. 2018;39:1228–31.
- Lúcio AC, Campos RM, Perissinotto MC, Miyaoka R, Damasceno BP, D'Ancona CA. Pelvic floor muscle training in the treatment of lower urinary tract dysfunction in women with multiple sclerosis. Neurourol Urodyn. 2010;29:1410–3.
- Magalhaes PJC, Criddle DN, Tavares RA, Melo EM, Mota TL, Leal-Cardoso JH. Intestinal myorelaxant and antispasmodic effects of the essential oil of Croton nepetaefolius and its constituents cineole, methyl-eugenol and terpineol. Phytother Res. 1998;12:172.

- Marinkovic SP, Rovner ES, Moldwin RM, Stanton SL, Gillen LM, Marinkovic CM. The management of overactive bladder syndrome. BMJ Br Med J. 2012;344:e2365.
- Marmouzi I, Bouyahya A, Ezzat SM, El Jemli M, Kharbach M. The food plant *Silybum marianum* (L.) Gaertn.: phytochemistry, ethnopharmacology and clinical evidence. J Ethnopharmacol. 2021;265:113303.
- Matsui T, Oka M, Fukui T, Tanaka M, Oyama T, Sagawa K, Nomiya M, Yamaguchi O. Suppression of bladder overactivity and oxidative stress by the phytotherapeutic agent, Eviprostat, in a rat model of atherosclerosis-induced chronic bladder ischemia. Int J Urol. 2012;19:669–75.
- Matsumoto S, Hanai T, Matsui T, Oka M, Tanaka M, Uemura H. Eviprostat suppresses urinary oxidative stress in a rabbit model of partial bladder outlet obstruction and in patients with benign prostatic hyperplasia. Phytother Res. 2010;24:301–3.
- 105. McClurg D, Ashe R. The benefits of pelvic floor muscle training in people with multiple sclerosis and lower urinary tract dysfunction. J Assoc Chartered Physiother Women's Health. 2008;103:21–8.
- Meng E, Lin WY, Lee WC, Chuang YC. Pathophysiology of overactive bladder. Low Urin Tract Symptoms. 2012;4(Suppl 1):48–55.
- Meng E, Young JS, Brading AF. Spontaneous activity of mouse detrusor smooth muscle and the effects of the urothelium. Neurourol Urodyn. 2008;27:79–87.
- Miyazaki N, Katsura R, Hamada K, Suzutani T. Blueberry prevents the bladder dysfunction in bladder outlet obstruction rats by attenuating oxidative stress and suppressing bladder remodeling. Nutrients. 2020;12:1285.
- Mukerji G, Yiangou Y, Grogono J, Underwood J, Agarwal SK, Khullar V, Anand P. Localization of M2 and M3 muscarinic receptors in human bladder disorders and their clinical correlations. J Urol. 2006;176:367–73.
- 110. Nasrin S, Masuda E, Kugaya H, Ito Y, Yamada S. Improvement by phytotherapeutic agent of detrusor overactivity, down-regulation of pharmacological receptors and urinary cytokines in rats with cyclophosphamide induced cystitis. J Urol. 2013;189:1123–9.
- Neuhaus J, Pfeiffer F, Wolburg H, Horn LC, Dorschner W. Alterations in connexin expression in the bladder of patients with urge symptoms. BJU Int. 2005;96:670–6.
- 112. Nishijima S, Sugaya K, Miyazato M, Ogawa Y. Effect of Gosha-jinkigan, a blended herbal medicine, on bladder activity in rats. J Urol. 2007;177:762–5.
- 113. Nishimura M, Ohkawara T, Sato H, Takeda H, Nishihira J. Pumpkin seed oil extracted from cucurbita maxima improves urinary disorder in human overactive bladder. J Tradit Complement Med. 2014;4:72–4.
- 114. Noguchi M, Kakuma T, Tomiyasu K, Kurita Y, Kukihara H, Konishi F, Kumamoto S, Shimizu K, Kondo R, Matsuoka K. Effect of an extract of Ganoderma lucidum in men with lower urinary tract symptoms: a double-blind, placebo-controlled randomized and dose-ranging study. Asian J Androl. 2008;10:651–8.
- 115. Omar NM, Sarhan NR. The possible protective role of pumpkin seed oil in an animal model of acid aspiration pneumonia: light and electron microscopic study. Acta Histochem. 2017;119:161–71.
- Onoruvwe O, Olayinka AO, Lot TY, Udoh FV. Effects of stem bark and leaf extracts of Bridelia ferruginea on rat bladder smooth muscle. Fitoterapia. 2001;72:230–5.
- 117. Palmer CJ, Choi JM. Pathophysiology of overactive bladder: current understanding. Curr Bladder Dysfunct Rep. 2017;12:74–9.
- Pfukwa TM, Fawole OA, Manley M, Gouws PA, Opara UL, Mapiye C. Food preservative capabilities of grape (Vitis vinifera) and Clementine Mandarin (Citrus reticulata) By-products extracts in South Africa. Sustainability. 2019;11:1746.
- 119. Phé V, Behr-Roussel D, Oger-Roussel S, Rouprêt M, Chartier-Kastler E, Lebret T, Karsenty G, Compérat E, Camparo P, Giuliano F. Involvement of connexins 43 and 45 in functional mechanism of human detrusor overactivity in neurogenic bladder. Urology. 2013;81:1108. e1101-1106.
- Ratz PH, McCammon KA, Altstatt D, Blackmore PF, Shenfeld OZ, Schlossberg SM. Differential effects of sex hormones and phytoestrogens on peak and steady state contractions in isolated rabbit detrusor. J Urol. 1999;162:1821–8.

- Roe B, Ostaszkiewicz J, Milne J, Wallace S. Systematic reviews of bladder training and voiding programmes in adults: a synopsis of findings from data analysis and outcomes using metastudy techniques. J Adv Nurs. 2007;57:15–31.
- 122. Ros-Santaella JL, Pintus E. Rooibos (Aspalathus linearis) extract enhances boar sperm velocity up to 96 hours of semen storage. PLoS ONE. 2017;12: e0183682.
- Salvatore S, DeLancey J, Igawa Y, Koelbl H, Laterza RM, Serati M, Sultan A, Sievert KD, Lowry A. Pathophysiology of urinary incontinence, faecal incontinence and pelvic organ prolapse, Incontinence 6th ed, 2017;pp. 361–496
- 124. Sacco E, Bientinesi R. Mirabegron: a review of recent data and its prospects in the management of overactive bladder. Ther Adv Urol. 2012;4:315–24.
- 125. Sacco E, Bientinesi R, Tienforti D, Racioppi M, Gulino G, D'Agostino D, Vittori M, Bassi P. Discovery history and clinical development of mirabegron for the treatment of overactive bladder and urinary incontinence. Expert Opin Drug Discov. 2014;9:433–48.
- Saitoh C, Chancellor MB, de Groat WC, Yoshimura N. Effects of intravesical instillation of resiniferatoxin on bladder function and nociceptive behavior in freely moving, conscious rats. J Urol. 2008;179:359–64.
- 127. Sanodiya BS, Thakur GS, Baghel RK, Prasad GB, Bisen PS. Ganoderma lucidum: a potent pharmacological macrofungus. Curr Pharm Biotechnol. 2009;10:717–42.
- 128. Schoendorfer N, Sharp N, Seipel T, Schauss AG, Ahuja KDK. Urox containing concentrated extracts of Crataeva nurvala stem bark, Equisetum arvense stem and Lindera aggregata root, in the treatment of symptoms of overactive bladder and urinary incontinence: a phase 2, randomised, double-blind placebo controlled trial. BMC Complement Altern Med. 2018;18:42.
- 129. Schuler V, Suter K, Fürer K, Eberli D, Horst M, Betschart C, Brenneisen R, Hamburger M, Mennet M, Schnelle M, Simões-Wüst AP, von Mandach U. Bryophyllum pinnatum inhibits detrusor contractility in porcine bladder strips–a pharmacological study towards a new treatment option of overactive bladder. Phytomedicine. 2012;19:947–51.
- Seth JH, Dowson C, Khan MS, Panicker JN, Fowler CJ, Dasgupta P, Sahai A. Botulinum toxin-A for the treatment of overactive bladder: UK contributions. J Clin Urol. 2013;6:77–83.
- Sharafan M, Malinowska MA, Ekiert H, Kwaśniak B, Sikora E, Szopa A. Vitis vinifera (Vine Grape) as a valuable cosmetic raw material. Pharmaceutics. 2023;15:1372.
- 132. Shimoda H, Takeda S, Shimizu N, Hirano M, Hitoe S. Suppressive effect of triterpenoids and a flavonol glycoside in seaberry extract on carbacol-induced contraction of bladder smooth muscle and TGF-β-induced contraction of collagen gel containing bladder smooth muscle cells. J Funct Foods. 2017;31:152–9.
- Singh CK, Liu X, Ahmad N. Resveratrol, in its natural combination in whole grape, for health promotion and disease management. Ann N Y Acad Sci. 2015;1348:150–60.
- 134. Song GQ, Sink KC. Blueberry (Vaccinium corymbosum L.). Methods Mol Biol. 2006;344:263–72.
- Song Y, Li NC, Wang XF, Ma LL, Wan B, Hong BF, Na YQ. Clinical study of Eviprostat for the treatment of benign prostatic hyperplasia. Zhonghua Nan Ke Xue. 2005;11:674–6.
- Springob K, Kutchan TM. Introduction to the different classes of natural products. In: Osbourn AE, Lanzotti V, editors. Plant-derived natural products: synthesis, function, and application. New York: Springer US; 2009. p. 3–50.
- 137. Steers WD. Pathophysiology of overactive bladder and urge urinary incontinence. Rev Urol. 2002;4(Suppl 4):S7-s18.
- Sugaya K, Nishijima S, Kadekawa K, Noguchi K, Woo JT, Yamamoto H, Matsumoto S. Vanilla scent reduces frequency of urination in urethaneanesthetized rats. LUTS Lower Urinary Tract Symptoms. 2021;13:189–93.
- Suzuki T, Otsuka A, Ito Y, Yamada S, Miyake H, Ozono S. Isosamidin, an extract of Peucedanum japonicum, inhibits phenylephrinemediated contractions of the human prostate in vitro. Phytother Res. 2018;32:949–52.
- 140. Takara T, Yamamoto K, Suzuki N, Shimoda H. Seaberry extract with ursolic acid improves anxiety about urinary dysfunction in Japanese adults. Funct Foods Health Dis. 2017;7:901–22.

- 141. Takasu T, Ukai M, Sato S, Matsui T, Nagase I, Maruyama T, Sasamata M, Miyata K, Uchida H, Yamaguchi O. Effect of (R)-2-(2-aminothiazol-4yl)-4'-{2-[(2-hydroxy-2-phenylethyl)amino]ethyl} acetanilide (YM178), a novel selective beta3-adrenoceptor agonist, on bladder function. J Pharmacol Exp Ther. 2007;321:642–7.
- 142. Thiagamoorthy G, Cardozo L, Robinson D. Current and future pharmacotherapy for treating overactive bladder. Expert Opin Pharmacother. 2016;17:1317–25.
- 143. Tomczyk M, Latté KP. Potentilla–a review of its phytochemical and pharmacological profile. J Ethnopharmacol. 2009;122:184–204.
- Tong YC, Cheng JT, Wan WC. Effects of Ba-Wei-Die-Huang-Wan on the cholinergic function and protein expression of M2 muscarinic receptor of the urinary bladder in diabetic rats. Neurosci Lett. 2002;330:21–4.
- 145. Tsai WH, Wu CH, Cheng CH, Chien CT. Ba-Wei-Di-Huang-Wan through its active ingredient loganin counteracts substance P-enhanced NF-κB/ ICAM-1 signaling in rats with bladder hyperactivity. Neurourol Urodyn. 2016;35:771–9.
- 146. Ueno M, Minagawa T, Saito T, Imamura T, Nagai T, Ogawa T, Ishizuka O. Therapeutic effects of Choreito, a traditional Japanese (Kampo) medicine, on detrusor overactivity induced by acetic acid in rats. Low Urin Tract Symptoms. 2020;12:198–205.
- 147. Valeri A, Fiorenzani P, Rossi R, Aloisi AM, Valoti M, Pessina F. The soy phytoestrogens genistein and daidzein as neuroprotective agents against anoxia-glucopenia and reperfusion damage in rat urinary bladder. Pharmacol Res. 2012;66:309–16.
- 148. Vecchioli-Scaldazza C, Morosetti C, Maruccia S, Casellato S, Rociola W, Illiano E, Garofalo F. A randomized, multicenter, controlled study, comparing efficacy and safety of a new complementary and alternative medicine (CAM) versus Solifenacin Succinate in women with overactive bladder syndrome. Arch Ital Urol Androl. 2017;89:296–300.
- 149. Wade DT, Makela P, Robson P, House H, Bateman C. Do cannabis-based medicinal extracts have general or specific effects on symptoms in multiple sclerosis? A double-blind, randomized, placebo-controlled study on 160 patients. Mult Scler. 2004;10:434–41.
- 150. Wagg A, Staskin D, Engel E, Herschorn S, Kristy RM, Schermer CR. Efficacy, safety, and tolerability of mirabegron in patients aged ≥65yr with overactive bladder wet: a phase IV, double-blind, randomised, placebo-controlled study (PILLAR). Eur Urol. 2020;77:211–20.
- 151. Wang J, Lian DW, Yang XF, Xu YF, Chen FJ, Lin WJ, Wang R, Tang LY, Ren WK, Fu LJ, Huang P, Cao HY. Suo Quan Wan protects mouse from early diabetic bladder dysfunction by mediating motor protein myosin va and transporter protein SLC17A9. Front Pharmacol. 2019;10:552.
- 152. Waqas MK, Akhtar N, Mustafa R, Jamshaid M, Khan HM, Murtaza G. Dermatological and cosmeceutical benefits of Glycine max (soybean) and its active components. Acta Pol Pharm. 2015;72:3–11.
- Willis-Gray MG, Dieter AA, Geller EJ. Evaluation and management of overactive bladder: strategies for optimizing care. Res Rep Urol. 2016;8:113–22.
- Wilt TJ, Ishani A, Stark G, MacDonald R, Lau J, Mulrow C. Saw palmetto extracts for treatment of benign prostatic hyperplasia: a systematic review. JAMA. 1998;280:1604–9.
- Wong SY, Lau WW, Leung PC, Leung JC, Woo J. The association between isoflavone and lower urinary tract symptoms in elderly men. Br J Nutr. 2007;98:1237–42.
- 156. Wróbel A, Juszczak K, Adamowicz J, Drewa T, Dudka J. The influence of Potentilla chinensis aqueous extract on urinary bladder function in retinyl acetate-induced detrusor overactivity in rats. Biomed Pharmacother. 2020;132: 110861.
- 157. Wu Y, Xiao S, Qi J, Gong Y, Li K. Pseudomonas fluorescens BsEB-1: an endophytic bacterium isolated from the root of Bletilla striata that can promote its growth. Plant Signal Behav. 2022;17:2100626.
- Wu YH, Chueh KS, Chuang SM, Long CY, Lu JH, Juan YS. Bladder hyperactivity induced by oxidative stress and bladder ischemia: a review of treatment strategies with antioxidants. Int J Mol Sci. 2021;22:6014.
- 159. Xiao DD, Lv JW, Xie X, Jin XW, Lu MJ, Shao Y. The combination of herbal medicine Weng-li-tong with Tolterodine may be better than Tolterodine alone in the treatment of overactive bladder in women: a randomized placebo-controlled prospective trial. BMC Urol. 2016;16:49.

- 160. Xu YF, Liang ZJ, Kuang ZJ, Chen JJ, Wu J, Lu XE, Jiang WW, Fan PL, Tang LY, Li YT, Huang P, Cao HY. Effect of Suo Quan Wan on the bladder function of aging rats based on the β-adrenoceptor. Exp Ther Med. 2017;13:3424–32.
- 161. Yagi H, Nishio K, Sato R, Arai G, Soh S, Okada H. Clinical efficacy and tolerability of Gosha-jinki-gan, a Japanese traditional herbal medicine, for nocturia. J Tradit Complement Med. 2016;6:126–9.
- 162. Yamada S, Shirai M, Ono K, Kageyama S. Beneficial effects of saw palmetto fruit extract on urinary symptoms in japanese female subjects by a multicenter, randomized, double-blind, placebo-controlled study. Nutrients. 2022;14:1190.
- 163. Yamaguchi O. Beta3-adrenoceptors in human detrusor muscle. Urology. 2002;59:25–9.
- Yamamichi F, Shigemura K, Behnsawy HM, Yamashita M, Shirakawa T, Fujisawa M. Beta-3 adrenergic receptors could be significant factors for overactive bladder-related symptoms. Int J Clin Exp Pathol. 2015;8:11863–70.
- 165. Yamanishi T, Chapple CR, Chess-Williams R. Which muscarinic receptor is important in the bladder? World J Urol. 2001;19:299–306.
- 166. Yoshida A, Fujino T, Maruyama S, Ito Y, Taki Y, Yamada S. The forefront for novel therapeutic agents based on the pathophysiology of lower urinary tract dysfunction: bladder selectivity based on in vivo drugreceptor binding characteristics of antimuscarinic agents for treatment of overactive bladder. J Pharmacol Sci. 2010;112:142–50.
- 167. Yu Y, Jiang J, He Y, Wang W, Shen C, Yang B. Resveratrol improves urinary dysfunction in rats with chronic prostatitis and suppresses the activity of the stem cell factor/c-Kit signaling pathway. Mol Med Rep. 2017;16:1395–400.
- Yuan Y, Tan YF, Xu P, Li H, Li YH, Chen WY, Zhang JQ, Chen F, Huang GJ. Izalpinin from fruits of *Alpinia oxyphylla* with antagonistic activity against the rat bladder contractility. Afr J Tradit Complement Altern Med. 2014;11:120–5.
- Zerafatjou N, Amirzargar M, Biglarkhani M, Shobeirian F, Zoghi G. Pumpkin seed oil (Cucurbita pepo) versus tamsulosin for benign prostatic hyperplasia symptom relief: a single-blind randomized clinical trial. BMC Urol. 2021;21:147.
- 170. Zhang J, Wu C, Gao L, Du G, Qin X. Astragaloside IV derived from Astragalus membranaceus: a research review on the pharmacological effects. Adv Pharmacol. 2020;87:89–112.
- Zhang Q, Zhao JJ, Xu J, Feng F, Qu W. Medicinal uses, phytochemistry and pharmacology of the genus Uncaria. J Ethnopharmacol. 2015;173:48–80.
- 172. Zhang X, Ishizuka O, Tanabe T, Satoh T, Nakayama T, Imamura T, Nishizawa O. Effects of goshajinkigan (niu-che-sen-qi-wan) for resiniferatoxin-sensitive afferents on detrusor overactivity induced by acetic acid in conscious rats. Am J Chin Med. 2006;34:285–93.
- 173. Zhang X, Ouyang JZ, Zhang YS, Tayalla B, Zhou XC, Zhou SW. Effect of the extracts of pumpkin seeds on the urodynamics of rabbits: an experimental study. J Tongji Med Univ. 1994;14:235–8.
- 174. Zheng Y, Ren W, Zhang L, Zhang Y, Liu D, Liu Y. A review of the pharmacological action of astragalus polysaccharide. Front Pharmacol. 2020;11:349.
- 175. Zhou X, Lam WP, Tang HC, Koon CM, Cheng L, Lau CB, Liang W, Leung PC. Effects of Gegen (Puerariae lobatae Radix) water extract on improving detrusor overactivity in spontaneously hypertensive rats. Phytomedicine. 2016;23:672–8.

Publisher's Note

Springer Nature remains neutral with regard to jurisdictional claims in published maps and institutional affiliations.